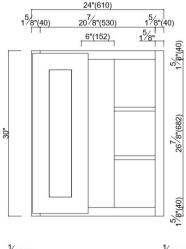
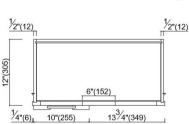


Brookings Fully Assembled Shaker Blind Wall Kitchen Cabinet 24x30x12 Espresso







NUMBER OF SHELVES:

ADJUSTIBLE SHELVES:

SHELF DIMENSIONS:

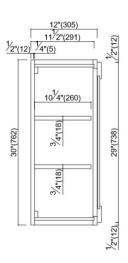
FACE FRAME MATERIAL:

SHELF THICKNESS:

SHELF MATERIAL:

SHELF ADJUSTIBILITY INCREMENTS:

SHELF STYLE:



SPECIFICATIONS

ASSEMBLED WEIGHT:

MATERIAL CONSTRUCTION: Wood WOOD SPECIES: Maple

ASSEMBLED DIMENSIONS: 30" $H \times 24$ " $L \times 12$ " D

49.14 lbs.

KITCHEN CABINET TYPE: Blind Wall
MOUNTING TYPE: Wall Mount
CONSTRUCTION TYPE: Face Frame

CONSTRUCTION TYPE: Face Frame
HINGE STYLE: Soft Close

DOOR STYLE:

I Solid wood frame shaker

NUMBER OF DRAWERS: 0
DRAWER DIMENSIONS I: N/A
DRAWER DIMENSIONS 2: N/A
DRAWER DIMENSIONS 3: N/A
DWR BOX MATERIAL: N/A
DWR CONSTRUCTION: N/A

DWR GLIDE:

FAKE DWR QTY: 0
FAKE DWR LOCATION: N/A

WARRANTY: I-Year limited warranty

LEGAL FOR SALE IN CALIFORNIA: Ye

CARB COMPLIANT: CARB Phase 2

TSCATITLEVI COMPLIANT: Yes

SIDES MATERIAL:

BOTTOM MATERIAL:

BACK PANEL MATERIAL:

BACK BRACE MATERIAL: TOE KICK INSET WIDTH: 22.75" W x 10.25" D
0.75"
Plywood; Wood
Maple
Plywood
Plywood
Plywood

Wood

N/A

2

Wood

Yes

2.5"

TYPE: JOB:

ORDER CODE: APPROVALS:



