# **Veritek**<sup>TM</sup> **Pro**

**VP6030CS** 

### PROFESSIONAL

60 x 30 x 76



# VERITEK PRO

Lightweight and durable, Veritek Pro is produced with Swan Solid Surface, a proprietary SMC compound.

Veritek Pro is the better bathroom solution and is a snap to install!

### Available in the Following Offerings:

		Height	Model Number	
Depth	Width Standard		Standard	AIP
30	60	76	VP6030CS	VP6030CSAL/R

- Standard: Base model shower, tub, or tub shower offering
- Aging In Place (AIP): Reinforced shower or tub shower walls that allows for future grab bar installation

## **FEATURES**

- Modern, matte finish
- Smooth, 4-piece kit
- Caulkless Installation
- Easy Wedge & Lock Installation
- Integral soap shelves
- Left or right drain
- Slip resistant, textured bottom
- Available in White only
- 15-year residential limited warranty

# COMPONENTS OF KIT

#### Standard

- VP6030CPANL (Base) or VP6030CPANR (Base)
- VP6074CBW (Back Wall)
- VP2374CSW (Side Walls)

#### Aging in Place (AIP)

- VP6030CPANL (Pan) or VP6030CPANR (Pan)
- VP6074CBWA (Back Wall)
- VP2374CSWA (Side Walls)

# PACKAGED DIMENSIONS

- Pan: 61 x 31 3/4 x 8 1/2
- Back Wall: 76 × 61 <sup>3</sup>/<sub>4</sub> × 8 <sup>1</sup>/<sub>2</sub>
- Side Wall Set: 76 1/4 x 26 3/4 x 5 1/4





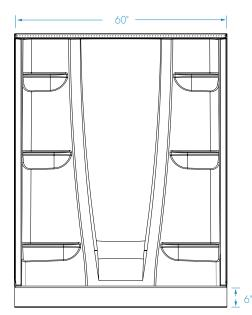


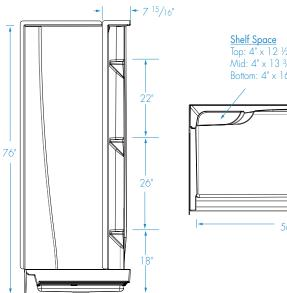
# Swan

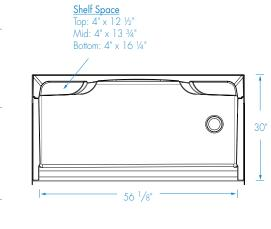
# **VP6030CS**

 $60 \times 30 \times 76$ inches









FEATURES Dimensional Tolerance ± 3/8". Dimensions needed for site preparation should be measured from the unit. Manufacturer assumes no responsibility for preparatory work.

Туре	Model #	Material	Wall Finish	Pieces	Seat	Height	Drain	Net Wt. Ibs	Pkg. Wt.
Standard Shower	VP6030CSL/R	Swan Solid Surface	Smooth	4	-	76	Left or Right	136	151
AIP Shower	VP6030CSAL/R	Swan Solid Surface	Smooth	4	-	76	Left or Right	166	181

#### DIMENSIONS

Specifications	inches
Width: Overall / Net	60
Depth: Overall / Net	31 1⁄4 / 30
Height: Overall / Net	77 ³/8 / 76
Enclosure Opening	56 1⁄8
Skirt Height	6
Drain Rough-In (from Back Wall)	14
Drain Rough-In (from Side Wall)	8 1/2
Drain: Diameter / Clearance	31/4 / Ø

### FRAMING DIMENSIONS inches

Туре	D Depth	<b>W</b> Width	<b>H</b> Height	А	В	С
Alcove	31 1⁄4	60	-	Box Out	8 1/2	14
				A		

Rev. 03.07.22

