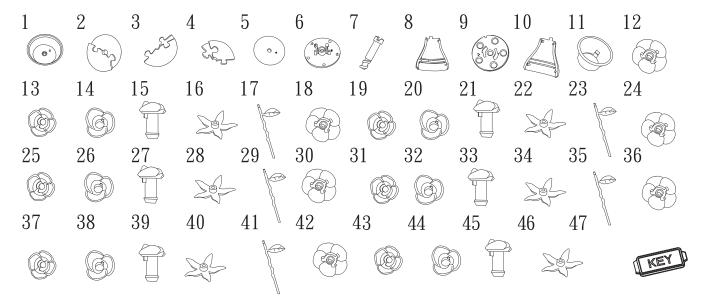


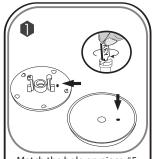
Item # 31073 AGES 12+

INSTRUCTIONS

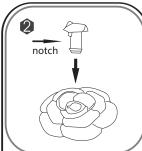
- 1. Please count and make sure all pieces are present before assembly.
- 2. The pole pieces are delicate. To prevent damage, do not use excessive force.
- 3. Assemble crystal puzzle by putting the puzzle pieces together in the order shown below.
- 4. Missing a piece? Email info@ugames.com or call (415) 503-1600 with missing piece number.



HINTS



Match the hole on piece #5 with the bump on the bottom piece #6. Insert pole, piece #7, and tighten with key enclosed. Do not overtighten.



Insert the center pole by matching the notch on the pole with the flower. Turn the center clockwise until it clicks. Do not overtighten.



Cross each rose stem in the vase (as shown in diagram). Then, insert the final rose stem (without leaf) at the center of the vase.

