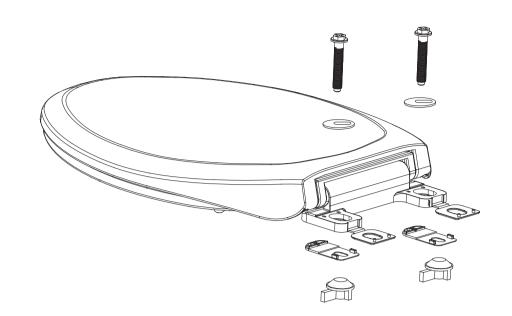
INSTALLATION INSTRUCTIONS Prior to Installation:

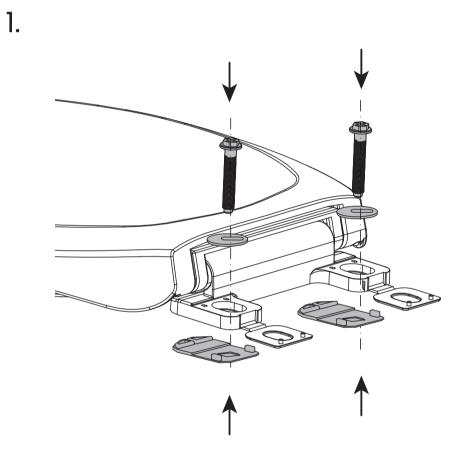
Standard Elongated Toilet Seat

- Inspect product to ensure no damages have occurred while in shipping.
- The step-by-step guidelines in the installation instructions are a general reference. Should there be any discrepancies, Swiss Madison cannot be held liable. It is recommended to install all Swiss Madison products by hiring a licensed professional.
- Read installation and maintenance instructions thoroughly before installing. Be sure to use proper tools and always wear proper personal safety accessories for your protection.

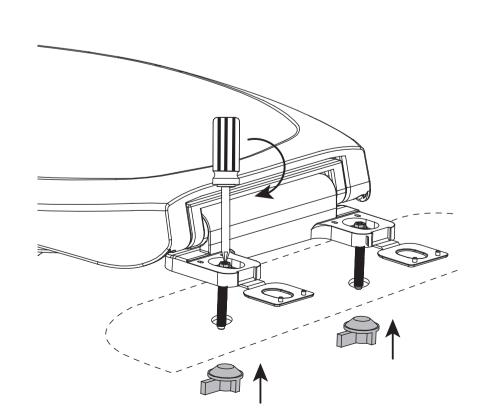
Recommended Tools:

 \cdot Screwdriver





3.

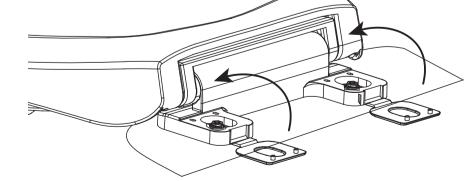






2.

4.



swissmadison.com | 1-434-MADISON | info@swissmadison.com