

Project Name:	
Location:	
Item #:	Qty:
Model:	

SALAD/SANDWICH PREP TABLES

MODEL: GRSL-1D GRSL-2D

GRSL-2D/60









ELECTRIC-

115V / 60Hz / 1Ph 7' (2.1m) NEMA 5-15P cord set included



NEMA 5-15P

3RD PARTY APPROVALS





GRISTA WARRANTY (USA / CANADA) -

Contact Admiral Craft for warranty statement at info@admiralcraft.com or 516.433.3535

Grista's Salad/Sandwich Prep Tables are constructed of heavy duty stainless steel them strong and durable enough to survive in any kitchen environment. Store all of your condiments, meats and vegetables in the cold topping area that can hold a variety of different sized food pans up to 6" deep. The hinged insulated cover keeps the food items cold when not in service. Store additional items below in the cabinet for quick access when needed. All salad/sandwich prep tables come with 4" casters, plastic coated wire shelving and a 3/4" thick polyethylene cutting board. These models are ETL Listed and ETL Sanitation. They are backed with a 2 year warranty on parts and labor and a 5 year warranty on the compressor.

FEATURES AND CONSTRUCTION -

- 430 series stainless steel exterior
- Painted aluminum interior
- Environmentally-friendly R290 refrigerant
- Precise digital temperature controller with LED display
- Foamed-in-place polyurethane high density cell insulation throughout the entire cabinet
- Hinged insulated lid
- Removable door gasket
- Recessed door handles
- 3/4" thick removable polyethylene cutting board
- Clear plastic food pans included
- (4) 4" casters (2 locking and 2 non-locking)

NOMINAL STORAGE CAPACITY -

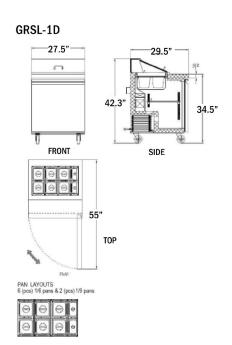
GRSL-1D	6 Cu Ft (170 L)
GRSL-2D	12 Cu Ft (340 L)
GRSL-2D/60	15 Cu Ft (425 L)

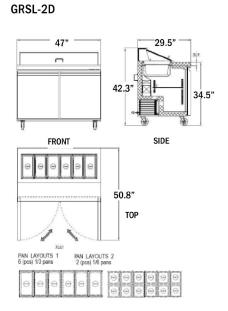
TEMPERATURE ——

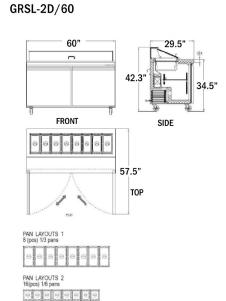
These models are designed to operate in an environment where temperature and humidity do not exceed 75°F (24°C) and 55% relative humidity



SALAD/SANDWICH PREP TABLES







Model Number	GRSL-1D	GRSL-2D	GRSL-2D/60
Doors	1	2	2
Shelves	1	2	2
Net Volume (Cu. Ft.)	6 Cu. Ft	12 Cu. Ft	15 Cu. Ft
Overall Dimensions (in)	27.5"L × 29.5"W × 42.3"H	47"L × 30.5"W × 42.3"H	60"L × 30.5"W × 42.3"H
Interior Dimensions (in)	24"L × 24"W × 23.5"H	43"L × 24"W × 23.5"H	56"L × 24"W × 23.5"H
Horsepower	1/5	1/4+	1/4+
Refrigerant	R290	R290	R290
Voltage/Hertz/Phase	115/60/1	115/60/1	115/60/1
Amps	4.4	6.1	6.7
Net Weight (lbs)	187 lbs	271 lbs	319 lbs
Gross Weight (lbs)	255 lbs	394lbs	451 lbs
Shipping Dimensions (in)	32"L × 34"W × 45.5"H	51"L × 34"W × 45.5"H	66"L × 34"W × 45.5"H