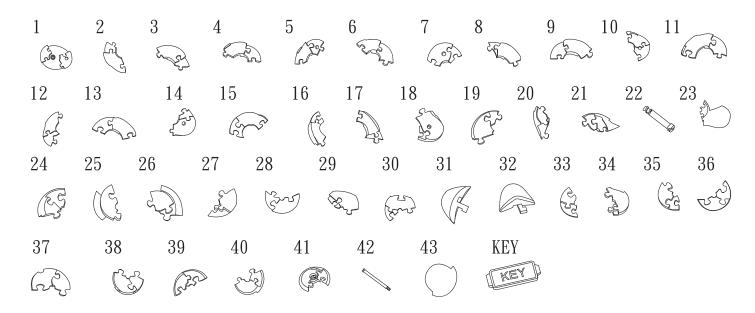


Item # 31325 AGES 12+

## INSTRUCTIONS

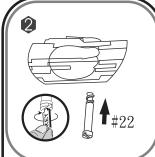
- 1. Please count and make sure all pieces are present before assembly.
- 2. The pole pieces are delicate. To prevent damage, do not use excessive force.
- 3. Assemble crystal puzzle by putting the puzzle pieces together in the order shown below.
- 4. Missing a piece? Email info@ugames.com or call (415) 503-1600 with missing piece number.



## HINTS



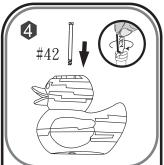
Do not lose any of the puzzle pieces.



After assembling piece #21, insert the short center pole piece #22 from the bottom as shown. Tighten with the key enclosed.



After assembling piece #30, put pieces #31 and #32 in.



After assembling piece #41, insert the long center pole #42 from the top and tighten with the key enclosed.

