

14" to 26" Adjustable Pipe Support Bracket System

Specifications

- · Bracket adjusts to fit 14" to 26" openings
- Telescoping bracket features exterior pilot holes for securing clamps or fittings
- Clamp bridge adjusts to securely fit 1/4"-1" CTS
- Bracket is constructed of durable 20-gauge galvanized steel
- Maximum temperature is 210°F

Applications

- Supply
- DWV (Drain, Waste, And Vent)

Materials

- Nylon
- Galvanized Steel
- TPE

Certifications/Listings/Approvals

IAMPO

Load Ratings


BRACKET SPAN	LOAD (LBS)	
14"	150	
17"	115	
21"	80	
24"	45	

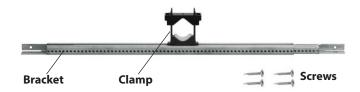
Dimensions

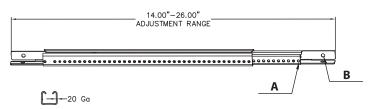
PART NO.	A	В	C	D	Е
Bracket	.098″	0.15"	N/A	N/A	N/A
Clamp	N/A	N/A	1.71"	.25" - 1.13"	2.00"

Product Offerings

PART NO.	BRACKETS	CLAMPS	SCREWS
B001	N/A	1	N/A
B1426	1	N/A	N/A
B260002	1	2	N/A
B260401	1	1	4
B260402	1	2	4
B26040250	50	2 per bracket	4 per bracket
B260403	1	3	4
B260600	1	N/A	6







Note- To meet the minimum load requirements, you must have a 2" overlap in the center of the bracket.

