### **RALWHS20** 20 " ALUMINUM WAREHOUSE ONE LIGHT SHADE

#### RALWHS14 FINISH

SB - Satin Black

#### DIMENSIONS

Width Height Depth Wire Weight

20″ 100″ 2.58 lbs

20″ 9.25″

Aluminum

#### MATERIAL LAMPING

# Bulbs Bulb Base Watts per Bulb Voltage Total Wattage Bulbs Included 1-Medium Medium (E26) 100W 120V 100W No

Wet Location

#### CERTIFICATION

ETL Listed

WARRANTY

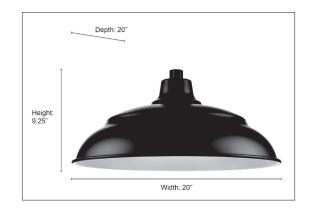
5 Year Product Warranty

#### ITEM NUMBER

SKU

RALWHS20-SB

RALWHS20-SB



#### **Compatible Goose Necks and Accessories**

Compatible with arms: RGN10, RGN12, RGN13, RGN15, RGN22, RGN23, RGN24, RGN30, and RGN41

Compatible with wire guard: RWG20

**Note:** All finishes on outdoor lighting must be properly maintained and treated. Therefore, we suggest cleaning with a regular application of finish preserving & renewing products such as Rejuvenate.

### Timeless Lighting For Any Space



Millennium Lighting • 105 Declaration Drive • McDonough, GA 30253 • www.millenniumlighting.com

# COMPATIBLE MOUNTING & ACCESSORIES

14.5



Rentio	L. 10	11. 0	100
RGN12	L: 13″	H: 12″	ID: .75″
RGN13	L: 13″	H: 2″	ID: .75″
RGN15	L: 14.5″	H: 7.5″	ID: .75″
RGN22	L: 21.5″	H: 6.5″	ID: .75″
RGN23	L: 23″	H: 14″	ID: .75″
RGN24	L: 24″	H: 15″	ID: .75″
RGN30	L: 30″	H: 13 ″	ID: .75″
RGN41	L: 41″	H: 9″	ID: .75″

#### MATERIAL

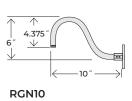
Steel

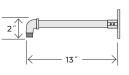
#### CERTIFICATION

UL Listed

```
Wet Location
```

#### GOOSE NECKS







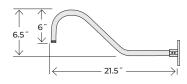


Back Plate included with goose neck



RGN22

| 12.5°



24



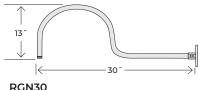
7.5

6

RGN15

14″ ↓

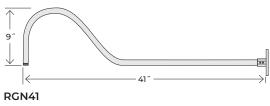
7.5



23

RGN24







**Note:** All finishes on outdoor lighting must be properly maintained and treated. Therefore, we suggest cleaning with a regular application of finish preserving & renewing products such as Rejuvenate.

### Timeless Lighting For Any Space

## Millennium

Millennium Lighting • 105 Declaration Drive • McDonough, GA 30253 • www.millenniumlighting.com

# COMPATIBLE MOUNTING & ACCESSORIES

#### STEM FINISHES

- ABR Architectural Bronze
- AL Aluminum
- ASB Aluminum Painted Satin Black
- CP Copper
- GA Galvanized
- GY Gray
- NB Navy Blue
- SB Satin Black
- SG Satin Green
- SR Satin Red
- WH White

#### CANOPY KIT FINISHES

- ABR Architectural Bronze
- AL Aluminum (RSCK only)
- ASB Aluminum Painted Satin Black (RSCK only)
- CP Copper
- GA Galvanized
- GY Gray (RSCK only)
- NB Navy Blue (RSCK only)
- SB Satin Black
- SG Satin Green
- SR Satin Red
- WH White

#### WALL MOUNT SWIVEL FINISHES

- ABR Architectural Bronze
- CP Copper
- GA Galvanized
- SB Satin Black
- SR Satin Red
- WH White

STEMS			
<b>RSCM</b>	<b>RS1</b>	RS2	RS3
H: 2"	H: 12 ″	H: 24."	H: 36 "
ID: 0.75"	ID: 0.75 ″	ID: 0.75."	ID: 0.75 "

#### CANOPY KITS



**RSCK** (25° ANGLE) W: 5.75 ~ X H: 2 ~



RSCKSS (45° ANGLE) W: 5.75 ″ X H: 2 ″

Required for stem hung ceiling applications where slope angle is greater than 25°.

#### SWIVELS

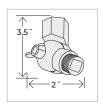


**RSW** W: 3.5 ″ x H: 2 ″

Use of RC connectors or RSW Swivels in outdoor applications may require pipe sealant or plumber's putty. Please refer to local codes.



Allows precise angle adjustment of wall mounted shades.



RSW

**Note:** All finishes on outdoor lighting must be properly maintained and treated. Therefore, we suggest cleaning with a regular application of finish preserving & renewing products such as Rejuvenate.

## Timeless Lighting For Any Space



# COMPATIBLE MOUNTING & ACCESSORIES



## Timeless Lighting For Any Space



# COMPATIBLE MOUNTING & ACCESSORIES

#### 24W LED Module with Adapter

#### DIMENSIONS

Width Height 9″ 1.75″

#### LAMPING

24W LED 90 CRI 1920 Lumens 3000k Dimmable

### Can be used with the following shades and cord hung shades:

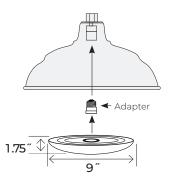
14 <sup>°</sup> & 17 <sup>°</sup> Warehouse 14 <sup>°</sup>, 17 <sup>°</sup> & 20 <sup>°</sup> Aluminum Warehouse 14 <sup>°</sup> & 17 <sup>°</sup> Classic 18 <sup>°</sup> Wide Deep Bowl 13 <sup>°</sup> & 17 <sup>°</sup> Wide Cone





#### RLED24W





## Timeless Lighting For Any Space

