
Stevens / Danbury / Cecil

81 inch Sofa

Model # AXCSOFSTE-BBR



brooklyn + max





It's time to register your product warranty.

It's quick and easy. And you'll be happy you did.



- ✓ Activate your 1-year warranty
- ✓ Automatic entry to win a \$500 gift certificate
- ✓ Earn instant rewards and save



simpli-home.com/product-registration

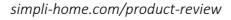
Review your product and collect rewards!

Thank you for your purchase! We hope you enjoy it. We'd love your feedback. Please share a review and get instant rewards!











Share photos and get your cash back!



Send us images or share them on social and qualify for instant rewards. You may even receive store credit on your entire purchase!







simpli-home.com/share-images

For Fastest Customer Service:



- 1. Open your phone's camera.
- 2. Point your phone's camera at the QR code to scan.
- 3. Click on the pop up.
- 4. You'll be taken to our customer service page.
- 5. Fill the form with your order information and issue.
- 6. Submit form.
- 7. A customer service associate will contact you.

Other ways to contact us...



Email Us

customer service@simpli-home.com



Visit Us

Visit our site directly at www.simpli-home.com



Call Us

1-866-518-0120 Monday to Friday 9am to 5pm EST

*If you've purchased from a retailer and you wish to return the product, please contact the retailer directly.

IMPORTANT: Please read this manual carefully before beginning assembly of this product. Keep this manual for future reference.

Safety Information

This furniture is designed for indoor use.

Identify all the parts and hardware. Do not discard of the packaging until you have checked that you have all the parts and hardware required. Hardware package may have spare parts.

WARNING: This item contains small parts which can be swallowed by children and pets. Keep children and pets away during assembly. To avoid danger of suffocation, always keep plastic bags away from children and pets.

We recommend that you assemble this unit on a carpeted floor to avoid scratches. If using power tools, set the tool to low torque to avoid damage.

May require 2 people for ease of assembly.

Care & Maintenance

Wipe regularly with a clean damp, soft cloth.

Do not place in direct sunlight as it may fade.

Do not apply heat to full-grain leather if it gets wet because it could lead to cracking.

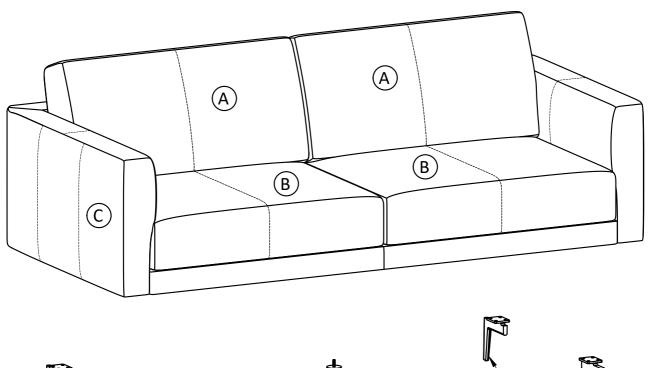
Always let full-grain leather air dry at room temperature.

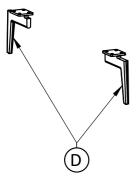
To prevent over-drying, apply leather conditioner every 3 to 6 months.

Professional cleaning advised for more persistent stains.

Do not use any cleaners with corrosive ingredients (lye, acids or ammonia).

Pre-Assembly Information Model # AXCSOFSTE-BBR Part Description В **BACK CUSHION SEAT CUSHION SOFA SEAT** QTY 2 QTY 2 QTY 1 D LEG **BOTTOM SUPPORT LEG** QTY 4 QTY 1 **Hardware Description** WASHER ALLEN KEY BOLT Ø14/Ø6 X 1 mm M6 X 25 mm ALLEN KEY **QTY 16** QTY 16 QTY 1



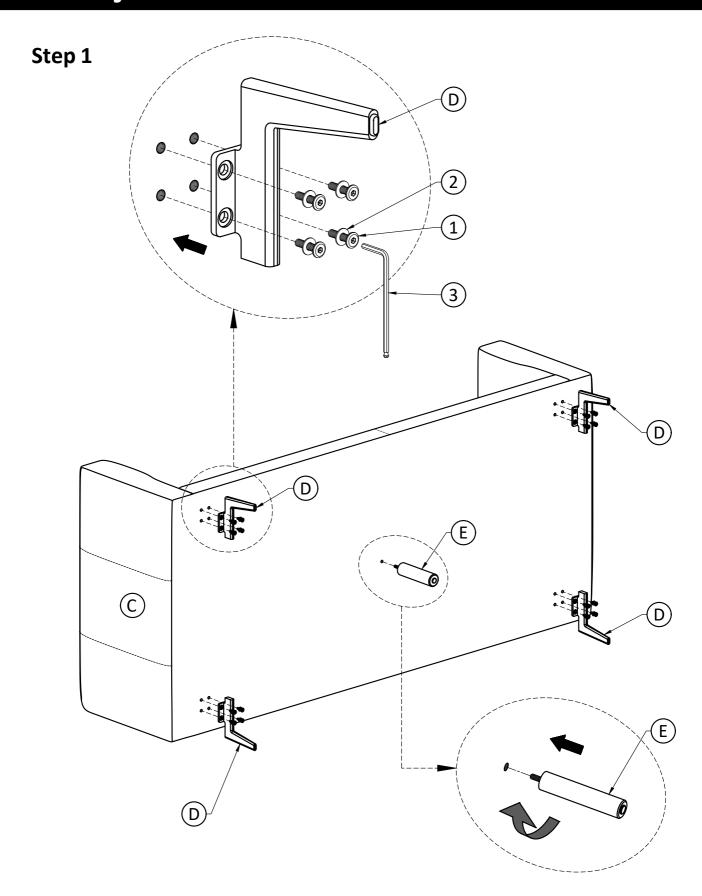






Assembly

Model # AXCSOFSTE-BBR



- 1. Attach Legs (D) to Sofa Seat (C) using Bolts (1) and Washers (2) through guide holes.
- 2. Use Allen Key (3) to tighten Bolts. Do not over-tighten.
 3. Attach Bottom Support Leg (E) to Sofa Seat (C).

Assembly

Model # AXCSOFSTE-BBR

Step 2

