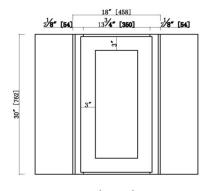
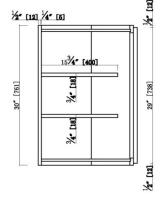
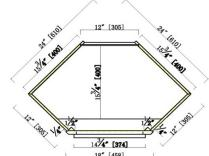


Brookings Corner Wall Kitchen Cabinet 24x30x12 White









SPECIFICATIONS

MATERIAL CONSTRUCTION: Wood WOOD SPECIES: Maple

ASSEMBLED DIMENSIONS: $30" \text{ H} \times 24" \text{ L} \times 12" \text{ D}$

ASSEMBLED WEIGHT: 50.84 lbs.

KITCHEN CABINET TYPE: Corner Wall

MOUNTING TYPE: Wall Mount

CONSTRUCTION TYPE: Face Frame

CONSTRUCTION TYPE: Face Frame
HINGE STYLE: Soft Close

DOOR STYLE: I HDF shaker door, reversible

DRAWER DIMENSIONS 1: N/A
DRAWER DIMENSIONS 2: N/A
DRAWER DIMENSIONS 3: N/A
DWR BOX MATERIAL: N/A
DWR CONSTRUCTION: N/A
DWR GLIDE: N/A

FAKE DWR QTY: 0
FAKE DWR LOCATION: N/A

WARRANTY: I-Year limited warranty

LEGAL FOR SALE IN CALIFORNIA: Yes

CARB COMPLIANT: CARB Phase 2

TSCATITLE IV COMPLIANT: Yes

NUMBER OF SHELVES: 2

SHELF STYLE: Flat
ADJUSTIBLE SHELVES: Yes
SHELF ADJUSTIBILITY INCREMENTS: 2.5"

SHELF DIMENSIONS: 21.5" W × 10.25" D

SHELF THICKNESS: 0.75" SHELF MATERIAL: Plywood FACE FRAME MATERIAL: Solid Maple SIDES MATERIAL: Plywood **BOTTOM MATERIAL:** Plywood **BACK PANEL MATERIAL:** Plywood **BACK BRACE MATERIAL:** Wood TOE KICK INSET WIDTH: N/A

TOOLS NEEDED FOR INSTALLATION: Phillips Screwdriver

Mallet Wood Glue

FASTENER TYPE: Wood Screw







TYPE: JOB:

ORDER CODE: APPROVALS: