VP6042CTM

60 x 42 x 21



PROFESSIONAL

FEATURES

- Above-floor rough
- Pre-Leveled base
- Slip resistant, textured bottom
- Available in White only
- Left, right drain
- Modern, matte finish
- 15-year residential limited warranty

OPTIONS

- Coordinating wall sets available

PACKAGED DIMENSIONS

 $-63 \times 47 \times 24 \frac{1}{2}$

VERITEK PRO

Lightweight and durable, Veritek Pro is produced with Swan Solid Surface, a proprietary SMC compound.

Veritek Pro is the better bathroom solution and is a snap to install!

Available in the Following Offerings:

		Height	Height	Model Number		
Depth	Width Standard AFR		AFR	Standard	AFR	
42	60	18	21	VP6042CT	VP6042CTM	

- Standard: Base model shower, tub, or tub shower offering
- Above Floor Rough (AFR): Clearance for drain placement, eliminating the need for drain relocation





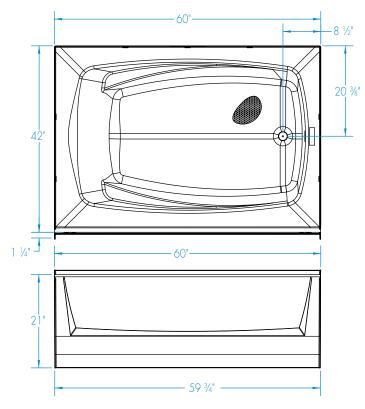


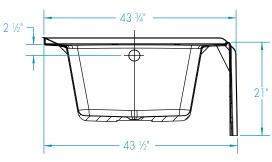


VP6042CTM 60 × 42 × 21



inches





FEATURES Dimensional Tolerance ± 3/8". Dimensions needed for site preparation should be measured from the unit. Manufacturer assumes no responsibility for preparatory work.

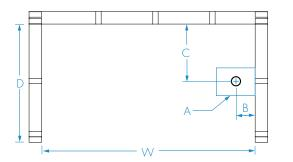
Туре	Model #	Material	Height	Drain	Net Wt. lbs	Pkg. Wt. lbs
AFR Soaker	VP6042CTML/R	Swan Solid Surface	21	LH or RH	77	82

DIMENSIONS

Specifications	inches
Width: Overall / Net	60
Depth: Overall / Net	43 1/4 / 42
Height: Overall / Net	22 1/2 / 21
Enclosure Opening	-
Skirt Height	21
Drain Rough-In (from Back Wall)	20 ³ / ₈
Drain Rough-In (from Side Wall)	2
Drain: Diameter / Clearance	2 / 3 1/2

FRAMING DIMENSIONS inches

Туре	D Depth	W Width	H Height	А	В	С
Alcove	43 1/4	60	22 1/2	Box Out	2	20 ³/8



SUMP DATA

Top of Drain to Bottom of Overflow	Capacity to Overflow gal	Min. Operating Capacity gal	WIDTH @	WIDTH @ centerline		DEPTH @ centerline	
			Тор	Bottom	Тор	Bottom	
12 ⁵ /8	65	-	51 ³ /8	43 1/2	33 ³ /8	26 ³ / ₄	

Rev. 03.16.22

