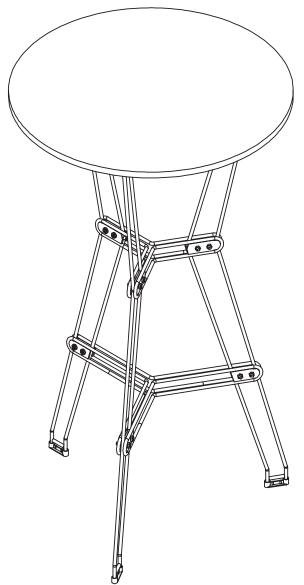
Purchase Date: / / Order/Customer Reference Number:

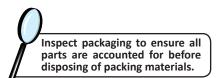


Thank you for choosing Sunnydaze Decor. We stand behind our brand and the quality of the items we sell. Replacement parts or products will be sent at our discretion within the 1-year warranty period. Proof of purchase, with the date of purchase as well as photos of the merchandise defect, must be provided. Photos are used to determine the cause of defects and for future quality control. Register your warranty at <a href="https://tiny.cc/SunnydazeWarranty">https://tiny.cc/SunnydazeWarranty</a> If you have any questions, comments or concerns, feel free to contact us by phone at 833-982-1977, by email: <a href="https://tiny.cc/SunnydazeContact">customerservice@sunnydazeContact</a>, or via our contact us page at <a href="https://tiny.cc/SunnydazeContact">https://tiny.cc/SunnydazeContact</a>

# STEEL BAR TABLE WITH FAUX WOODGRAIN TOP MTR-485

Carefully review assembly and care instructions before using this product. Save this document for future reference. Assemble components on a soft, clean surface to avoid scratching or damaging the finish.





No.	Components	QTY.
A	Leg	3
в	Upper Support	3
с	Lower Support	3
D	Tabletop	1
1	M6x25mm Screw	12
2	M6 Nut	12
3	M4x16mm Screw	3
4	Plastic Foot	3
TOOLS REQUIRED (not included)		
Phillips Screwdriver		
🔥 WARNING 🛕		
<b>CHOKING HAZARD</b> — This item contains small parts that can be swallowed. Keep children and pets away during assembly.		

## I HELPFUL HINT

Sunnydaze Decor advises reading this manual fully, and assembling the item soon after purchase. Check that all parts are accounted for and familiarize yourself with the assembly before beginning.

• •

Save this manual for future reference.

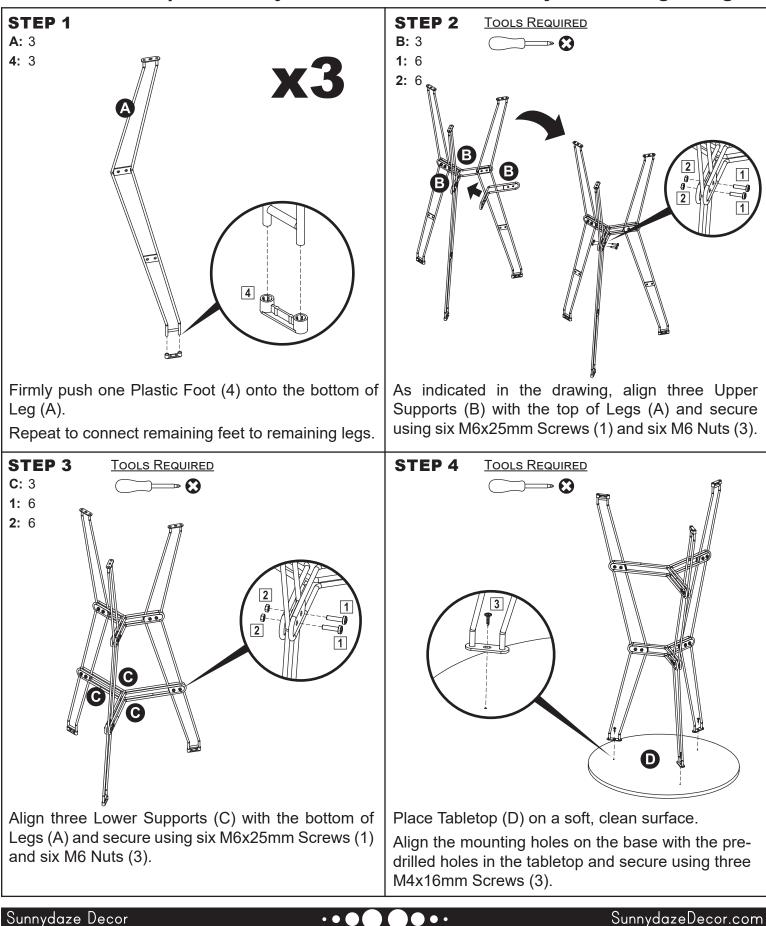
#### Sunnydaze Decor

Page 1/3

••

## ASSEMBLY

### Review all steps carefully and understand assembly before beginning.



# **Care & Maintenance**



Use a feather duster or a dry, soft cloth clean this product.



Remove stains with a slightly damp cloth and mild soap. Dry with a soft cloth to prevent water damage.



Prevent damage to surfaces by wiping up spills immediately.



Do not clean with harsh cleansers or furniture polish.



Do not push or drag unit as doing so may damage surfaces and scratch the unit. Always remove items from the unit before moving.

## 🚹 SAFETY STATEMENTS & WARNINGS 🕂

- For indoor use only.
- This product is for residential use only; institutional or commercial use will automatically void the warranty.
- Ensure all fittings are tight before use. Periodically check fittings to ensure they remain tight.
- Only use this unit on a flat, level surface.
- Do not sit, stand or climb on the unit.
- Never allow children to stand, climb, or hang on any part of this unit.
- Do not place hot items or liquids directly on the furniture.
- Never use chemical cleaning products or polishes as doing so may damage the finish.
- Do not exceed the weight capacity of the furniture.
- Do not overload shelves as doing so may cause them to sag.
- Avoid long-term exposure to sunlight.
- Avoid placing the unit near heating or cooling vents as forced air is very drying and can damage the unit.
- Use a padded barrier to protect the table surface when using writing utensils.

Any modification to the product or failure to follow recommended care will void the product warranty.

If you experience issues with assembly or the product was damaged during shipping, please contact our customer service team directly through one of the methods mentioned at the top of page 1. Please have the item number and order information ready to expedite response time.

## **WARNING**:

Manufacturer and seller expressly disclaim any and all liability from personal injury, property damage or loss, whether direct or indirect, or incidental, resulting from the incorrect attachment, improper use, inadequate maintenance, or neglect of this product.

#### Sunnydaze Decor

23499

•••

• •