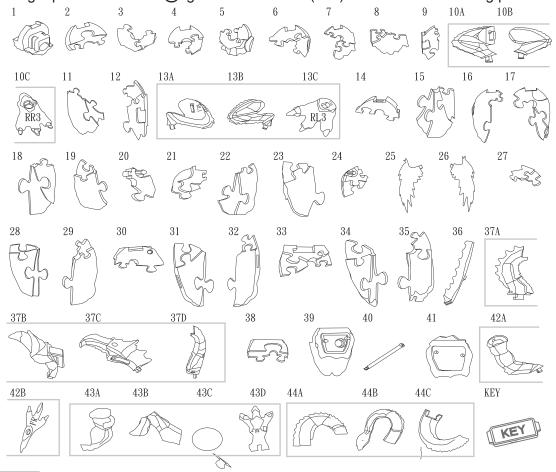


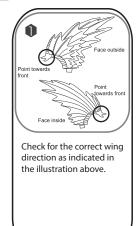
Item # 31057 AGES 12+

INSTRUCTIONS

- 1. Please count and make sure all pieces are present before assembly.
- 2. The pole pieces are delicate. To prevent damage, do not use excessive force.
- 3. Assemble crystal puzzle by putting the puzzle pieces together in the order shown below.
- 4. Missing a piece? Email info@ugames.com or call (415) 503-1600 with missing piece number.

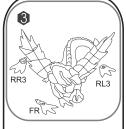


HINTS





Pre-assemble the head and neck, tail, and legs first then mount onto the body as one piece



The feet from the three legs have markings to easily distinguish Front or Rear, Left or Right.



After assembling to piece #39, insert center pole #40 through the hole to the end and tighten with the enclosed key.

