

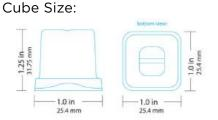
## 15" INDOOR - OUTDOOR CLEAR GOURMET CUBE ICE MAKER





- Rated for Indoor or Outdoor use
- Up to 55lbs of Gourmet Ice per day
- Stores up to 27lbs of ice
- Fully Automatic

## 15" UNDERCOUNTER ICE MAKER Automatically produces up to 55lbs of clear gourment ice per day.

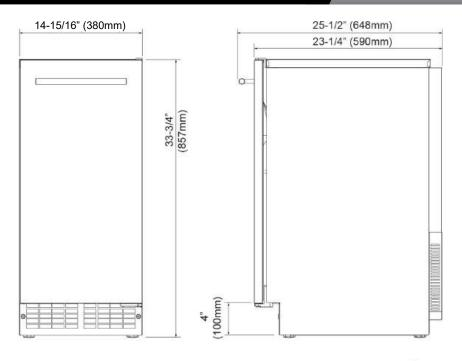


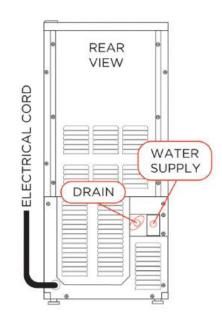
The XOUIM1565 series icemaker producees large cube gourmet ice that is crystal clear, ideal for use in all kinds of beverages. That's because the rectangular bell shaped cubes are designed to melt slowly and minimize any dilution. The spray molding process allows impurities that can add taste or odor to be continually washed away. It is ice created for the purist in you.

The right ice matters.

WORLD CLASS SERVICE | COMPREHENSIVE WARRANTIES
OUR LASTING COMMITMENT TO YOU







OVER ALL DEPTH WITH DOOR @ 90° - 37-1/4"

## **FEATURES**

Fingerprint Resistant 304 Stainless Steel Includes Two Different Style Handles White Interior

Produces up to 55 lbs of Gourmet Ice per Day Ice Tank Capacity 27 lbs

Front Venting - Designed for Undercounter Fully Automatic

Field Reversible Doors

Rated for Indoor and Outdoor Use

Large Rectangular Bell Cube

Easy to Spot Blue Ice Scoop

Available in two models: XOUIM1565S

Standard for gravity drain installs

XOUIM1565SP

Includes factory installed automatic drain pump

## **SPECIFICATIONS**

**ELECTRICAL** 120VAC 60 Hz 3.7 Amps\*

**POWER CONNECTION** 6 1/2' (3) Wire cord 90° Flat Plug

**WATER CONNECTION** 1/4" 20 - 80 psi 50° F Optimal

**DRAIN CONNECTION** 5/8"

REFRIGERANT R600a

**OVER ALL DIMENSIONS** 14-15/16" x 23-1/4" x 33-3/4"

**CUT OUT DIMENSIONS** 15-1/4" x 24" x 34" to 36"

**NET WEIGHT** 104lbs

\*dedicated 15 amp service required unit must be properly grounded see installation instructions



