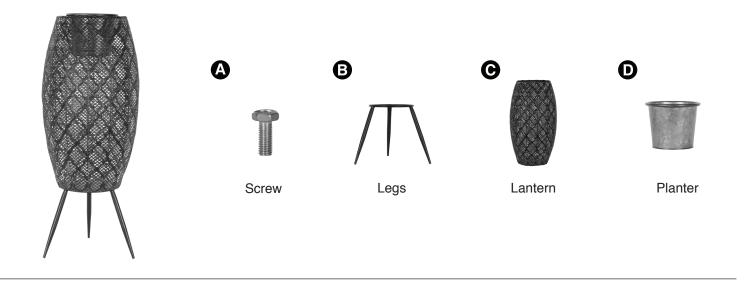
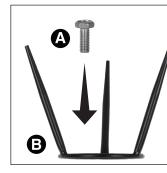


LED LANTERN Assembly Instructions



Step 1:


Attach screw (A) to legs (B) by inserting through opening.





Step 3:

Place planter (D) to lantern (C) (the result of step 2) ontop of opening.



exhart

FOR DECORATIVE USE IN THE GARDEN. NOT TO BE GIVEN TO CHILDREN AS TOY. © 2020 Exhart - Chatsworth, CA 91311. Made in China / Fabrique en Chine. All Rights Reserved. For help please call 1-(800) 775-5503 www.exhart.com

Step 2:

Attach legs (B) (the result of step 1) to lantern (C) by screwing into opening underneath the lantern until firmly tightened.

