Job Name	Contractor
Job Location	Approval
Engineer	Contractor's P.O. No.
Approval	Representative

Series 2000B-FP

Double Check Valve Assemblies Sizes: 1" - 2"

Series 2000B-FP Double Check Valve Assemblies shall be installed at referenced cross-connections to prevent the backflow of polluted water into the potable water supply. Only those cross-connections identified by local inspection authorities as non-health hazard shall be allowed the use of an approved double check valve assembly.

Check with local authority having jurisdiction regarding vertical orientation, frequency of testing or other installation requirements.

These valves meet the requirements of ASSE Std. 1015 and AWWA Std. C510 and are approved by the Foundation for Cross-Connection Control and Hydraulic Research at the University of Southern California.

Features

- · Ease of maintenance with only one cover
- Top entry
- Replaceable seats and seat discs
- Modular construction
- · Compact design
- 1" 2" Cast bronze body construction
- Low pressure drop
- No special tools required
- · Gear operated, slow close shutoffs
- Pre-wired tamper switch (2) per shutoff
- Reversible Wiring Harness with Gear-Operated Ball Valves
- GOBV Can be wired Normally Open or Normally Closed

Approvals - Standards

- Approved by the Foundation for Cross-Connection Control and Hydraulic Research at The University of Southern California (FCCCHR-USC)
- Horizontal and Vertical "Flow-Up" approved on all sizes
- ASSE 1015 Listed
- UL Classified (US & Canada)
- IAPMO/cUPC
- AWWA Standard C510 Compliant
- CSA B64.5
- NFPA 13, 14, 15, 16, 20, 22 & 24 Compliant
- End Connections Gear-Operated Ball Valves National Pipe Thread Taper ANSI/ASME B1.20.1 - Grooved end Table 4 of AWWA C 606-11



2000BM1-FP-GV Model shown

Available Models

No suffix - Female NPT Inlet/Outlet GV - Grooved Inlet/Outlet

Pressure - Temperature

Temperature Range: 33°F – 140°F (0.5°C – 60°C) Maximum Working Pressure: 175psi (12.1 bar)

Specifications

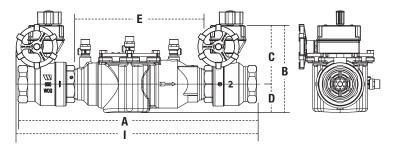
A Double Check Valve Assembly shall be installed at each noted location. The assembly shall consist of two positive seating check modules with captured springs and rubber seat discs. The check module seats and seat discs shall be replaceable. Service of all internal components shall be through a single access cover secured with stainless steel bolts. The assembly shall also include two resilient seated gear operated slow close isolation valves and four resilient seated test cocks. The assembly shall meet the requirements of ASSE Std. 1015 and AWWA Std. C510. Approved by the Foundation for Cross-Connection Control and Hydraulic Research at the University of Southern California. Assembly shall be an Ames Fire & Waterworks Series 2000B-FP.

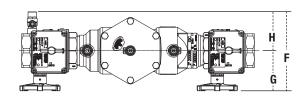
A WARNING

It is illegal to use this product in any plumbing system providing water for human consumption, such as drinking or dishwashing, in the United States. Before installing standard material product, consult your local water authority, building and plumbing codes.



Dimensions - Weights



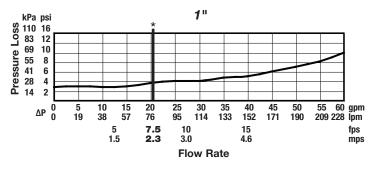


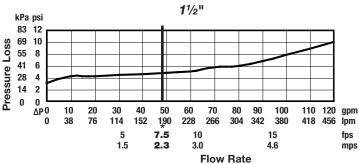
MODEL	SIZE	DIMENSIONS WEI															GHT						
		A			В		С		D		E		F		G		Н		I				
		FNPT		GR00VED																			
	in.	in.	mm	in.	mm	in.	mm	in.	mm	in.	mm	in.	mm	in.	mm	in.	mm	in.	mm	in.	mm	lbs.	kgs.
2000BM1-FP	1	131/4	337	13½	343	41/2	114	31/2	89	1	25	71/2	191	53/4	146	27/8	73	27/8	73	14%	365	12.2	5.5
2000BM2-FP	11/4	15%	397	16	406	5%	136	3¾	95	1%	41	91/2	241	61/16	154	27/8	73	33/16	81	16½	419	17.3	7.8
2000BM2-FP	11/2	16%	416	16½	419	5%	143	4	102	1%	41	93/4	248	61/4	159	27/8	73	3%	86	17	432	19	8.6
2000BM1-FP	2	191//8	486	19 ² / ₃	500	61/2	165	41/4	108	21/4	54	13%	340	61/2	165	27/8	73	35/8	92	19½	495	26.4	12

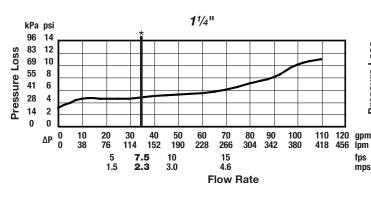
Strainer sold separately

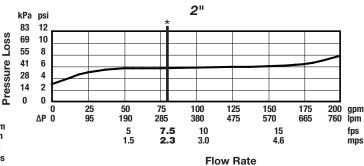
Capacities

As compiled from documented Foundation for Cross-Connection Control and Hydraulic Research at the University of Southern California lab tests. *Typical maximum system flow rate (7.5 feet/sec., 2.3 meters/sec.)









NOTICE

Inquire with governing authorities for local installation requirements



NOTICE

The information contained herein is not intended to replace the full product installation and safety information available or the experience of a trained product installer. You are required to thoroughly read all installation instructions and product safety information before beginning the installation of this product.

A WATTS Brand

USA: Backflow Tel: (978) 689-6066 • Fax: (978) 975-8350 • AmesFireWater.com

USA: Control Valves Tel: (713) 943-0688 • Fax: (713) 944-9445 • AmesFireWater.com

Canada: Tel: (905) 332-4090 • Fax: (905) 332-7068 • AmesFireWater.ca

Latin America: Tel: (52) 55-4122-0138 • AmesFireWater.com