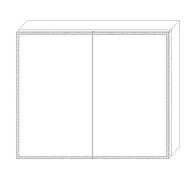


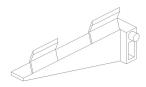
Assembling Instruction SKU: ABMC3630

Products List:









Cabinet(1pc)

Tempered Glass Shelves(2pcs)

Shelves supports(4pcs)









Top Plate (assemble on the cabinet by Supplier)(4pcs)

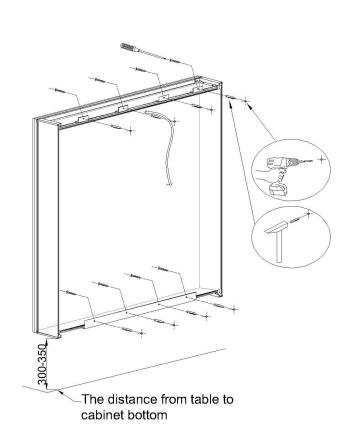
Bottom Plates(1pcs)

Screws/Thread Plugs(8pcs each)

Assembling Cabinet (See Images 1)

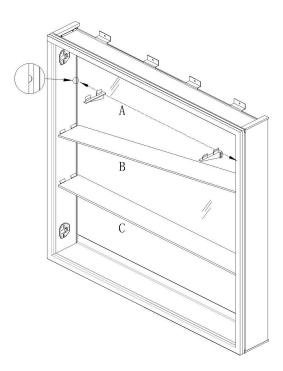
- 1. Fixing Bottom plate on the wall, make sure it is horizontal.
- 2. Put the cabinet on the bottom plate, and the bottom plate will lock the cabinet and support the cabinet
- Then fixing the top plate, please note it must be horizontal.

IMAGES 1



Assembling Glass shelves (See Images 2)

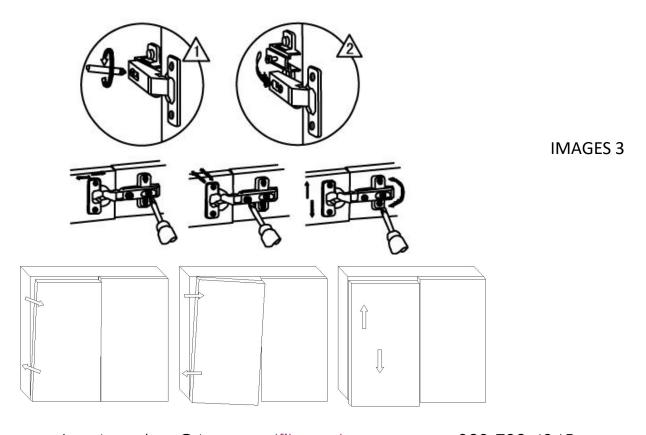
- 1. Please fixing according A-B-C
- 2. Please note left-right shelf supports should be accordance
- 3. Glass shelf should be slope in the cabinet when fixing the supports. Then please press the glass make sure it firm



IMAGES 2

Assemble & Disassemble & Adjust Hinge

The cabinet use clip hinge, assemble and disassemble is opposite. (See Images 3)



Los Angeles, CA

alfibrand.com

323-732-4045