## **Engineering Specification**

Job Name	Contractor							
Job Location	Approval							
Engineer	Contractor's P.O. No.							
Approval	Representative							

# LEAD FREE\*

# SilverBullet™ Series 4000SS-FS Reduced Pressure Zone Assemblies

21/2" - 10"

SilverBullet Series 4000SS-FS provides protection of the potable water supply in accordance with national codes. This series can be used where approved by the local authority having jurisdiction on health-hazard cross-connections. Series 4000SS features short lay length, lightweight stainless steel body, corrosive resistant stainless steel relief valve, and patented cam-check assembly.


The series includes an integrated flood sensor to detect excessive water discharges from the relief valve. The flood sensor relays a signal that triggers a multichannel alert (call, email, text) to notify personnel about potential flooding.

#### NOTICE

An add-on connection kit is required to activate the integrated flood sensor. Without the connection kit, the flood sensor is a passive component and will not communicate with any other device. (A retrofit sensor connection kit is also available for existing installations. For more information, download RP-IS-A-4000SS\_5000SS-FS, sizes 2" to 6", or RP-IS-A-4000SS-FS, sizes 8" to 10".)

#### **Features**

- Stainless steel construction provides long-term corrosion resistance and maximum strength
- Stainless steel body is half the weight of competitive designs reducing installation and shipping costs
- Short end-to-end dimensions make retrofitting easy
- Cam-check assembly provides maximum flow at low pressure drop
- · No special tools required for servicing
- Compact construction allows for smaller enclosures
- Stainless steel relief valve features a balanced rolling diaphragm to eliminate sliding seals and lower maintenance costs
- Integrated sensor for flood detection
- Flood alert feature activated with add-on sensor connection kit, compatible with BMS and cellular communication



4000SS-OSY GxG-FS

#### NOTICE

The information contained herein is not intended to replace the full product installation and safety information available or the experience of a trained product installer. You are required to thoroughly read all installation instructions and product safety information before beginning the installation of this product.

Inquire with governing authorities for local installation requirements.

#### NOTICE

Use of the integrated flood sensor does not replicate the need to comply with all required instructions, codes, and regulations related to installation, operation, and maintenance of this product, including the need to provide proper drainage in the event of a discharge.

Watts® is not responsible for the failure of alerts due to connectivity or power issues.



<sup>\*</sup>The wetted surface of this product contacted by consumable water contains less than 0.25% of lead by weight.

#### **Specification**

A Reduced Pressure Zone Assembly shall be installed at each cross-connection to prevent backsiphonage and backpressure of hazardous materials into the potable water supply. Series 4000SS features Lead Free\* construction to comply with Lead Free\* installation requirements. The assembly shall consist of a pressure differential relief valve located in a zone between two positive seating cam-check assemblies. The main valve body shall be manufactured from 300 Series stainless steel for corrosion resistance. The cam-check assembly shall be of thermoplastic construction with stainless steel hinge pins, cam arm, and cam bearing. The cam-check assembly shall utilize a single torsion spring design to minimize pressure drop through the assembly. The cam-check assembly shall be modular and shall seal to the main valve body by the use of an O-ring. There shall be no brass or bronze parts used within the check assembly or relief valve. The use of seat screws to retain the check valve seat is prohibited. All internal parts shall be accessible through a single cover on the valve assembly securely held in place by a two-bolt grooved coupling. The differential relief valve shall be of stainless steel construction and shall utilize a rolling diaphragm and no sliding seals. The relief valve shall be bottom mounted and supplied with a steel reinforced sensing hose. The assembly shall include two resilient seated shutoff valves and four ball type test cocks. The assembly shall be an Ames Fire & Waterworks Series 4000SS. and shall include an integrated sensor for flood detection (-FS).

#### **Materials**

All internal metal parts: 300 Series stainless steel Main valve body: 300 Series stainless steel

Check assembly: Noryl®

Flange dimension in accordance with AWWA Class D

#### **Standards**

AWWA C511-92

#### **Approvals**









1013 B64.5

Sizes 21/2" - 10" OSY only OSY only

For 12" assembly approvals, consult factory.

#### Model/Option

FS - Integrated sensor for flood detection

NRS - Non-rising stem resilient seated gate valves

OSY - UL Classified and FM Approved outside stem and yoke resilient seated gate valves

OSY FxG\*\* - Flanged inlet gate connection and grooved outlet gate connection

OSY GxF\*\* - Grooved inlet gate connection and flanged outlet gate connection

OSY GxG\*\* - Grooved inlet gate connection and grooved outlet gate connection

LG - Less gates

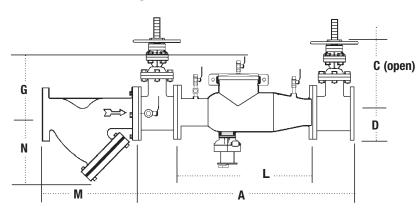
#### NOTICE

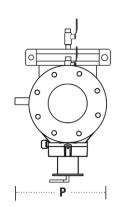
When installing a drain line on the Series 4000SS backflow preventer, use an air gap. Download ES-A-AG/EL/TC for additional information.

#### Pressure - Temperature

Temperature Range: 33°F - 110°F (0.5°C - 43°C) Maximum Working Pressure: 175 psi (12.1 bar)

### **Dimensions - Weights**





Note: Strainer sold separately

SIZE	DIMENSIONS								WEIGHT													
	A		C (OSY)		C (NRS)		D		G		L		М		N		Р		w/Gates		w/o Gates	
in.	in.	mm	in.	mm	in.	mm	in.	mm	in.	mm	in.	mm	in.	mm	in.	mm	in.	mm	lb	kg	lb	kg
21/2	37	940	16%	416	93/8	238	10½	267	10	254	22	559	10	254	61/2	165	7	178	148	67	60	27
3	38	965	187/8	479	101/4	260	10½	267	10	254	22	559	101//8	257	7	178	71/2	191	226	103	62	28
4	40	1016	223/4	578	<b>12</b> <sup>3</sup> ⁄ <sub>16</sub>	310	10½	267	10	250	22	559	121/8	308	81/4	210	9	229	235	107	65	30
6	481/2	1232	301//8	765	16	406	1111/2	292	15	381	271/2	699	181/2	470	13½	343	11	279	380	172	110	50
8	521/2	1334	373/4	959	<b>19</b> <sup>15</sup> / <sub>16</sub>	506	121/2	318	15	381	291/2	749	21%	549	15½	394	13½	343	571	259	179	81
10	553/4	1416	45¾	1162	<b>23</b> <sup>13</sup> ⁄ <sub>16</sub>	605	121/2	318	15	381	29½	749	26	660	18½	470	16	406	773	351	189	86

Noryl® is a registered trademark of SHPP Global Technologies B.V.

- Consult factory for dimensions.
- Available with grooved NRS gate valves; consult factory.
- Post indicator plate and operating nut available; consult factory.

<sup>\*\*</sup>Options for the gate valve:

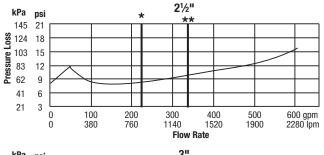
#### Capacity

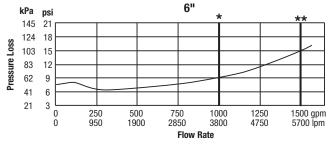
Series 4000SS performance as established by an independent testing laboratory (1996 UL). UL certified flow characteristics.

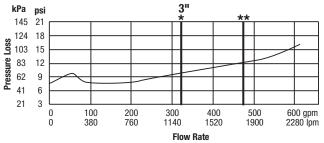
Documented flow characteristics (including shutoff valves).

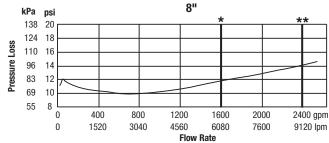
#### \*UL Rated

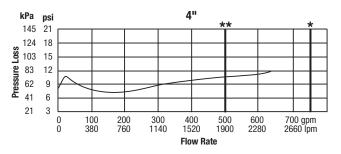
\*\*UL Tested

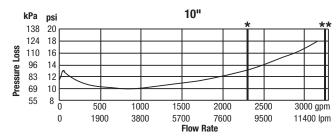














Canada: Tel: (888) 208-8927 • Fax: (905) 481-2316 • AmesFireWater.ca
Latin America: Tel: (52) 55-4122-0138 • AmesFireWater.com

ES-A-4000SS-FS 2250 © 2022 Watts