ERL3 4 LED Emergency Wet Location Remote Heads

The ERL Series wet location rated LED Remote heads are designed to work with our LED exit combo units. This sleek, contemporary design offers fully adjustable heads that complement any environment. Available in single or double head options.

Construction

- Injection molded thermoplastic ABS housing
- UL-94 V-0 flame rating Flame Retardant

Electrical

- 1.2 Watts per head
- 9.6VDC

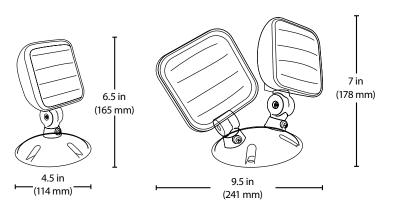




±70° TILT WITH 360° ROTATION



ERL3 ERL4 Both compatible with Emergency Light: ECL1



ERL3 Product Information	
Input Voltage (VDC)	9.6
Power Draw (W)	1.2

ERL4 Product Information	
Input Voltage (VDC)	9.6
Power Draw (W)	2.4







Applications

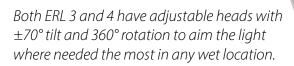



The ERL series can be installed in many applications such as hospitals, schools, flower shops, locker rooms and more

Installation



Both ERL3 and 4 can be installed into a standard junction box.





25

*Only available for ERL4