


Item # 31027 AGES 12+

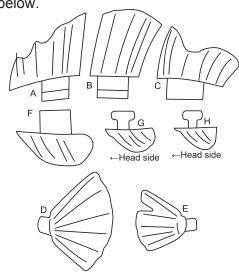
INSTRUCTIONS

- 1. Please count and make sure all pieces are present before assembly.
- 2. The pole pieces are delicate. To prevent damage, do not use excessive force.
- 3. Assemble crystal puzzle by putting the puzzle pieces together in the order shown below.
- 4. Piece numbers are not necessarily in the order of assembly. Some pieces do not have numbers.
- 5. Missing a piece? Email info@ugames.com or call (415) 503-1600 with missing piece number.

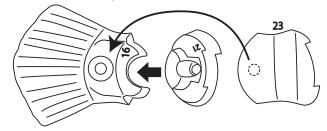
000	ig a piece: Email ii		
Step	Piece No.	Step	Piece No.
1	14	23	27
2	4	24	33
3	10	25	20
4	36	26	34
5	31	27	23
6	Caudal fin	28	13
7	7	29	15
8	6	30	29
9	22	31	3
10	17	32	32
11	28	33	16
12	25	34	18
13	11	35	37
14	21	36	2
15	35	37	Face
16	30	38	5
17	1	39	12
18	19	40	Stick
19	8	41	Right Arm
20	24	42	Left Arm
21	9		



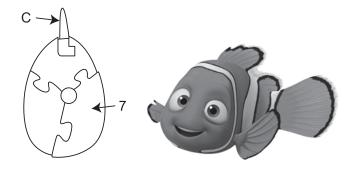
• Fins do not have piece numbers. Refer to the picture below.



• After assembling 16 & 21, insert 23.



- Turn the stick to the right while inserting it into the body.
- Assemble G & H with 7.





26

