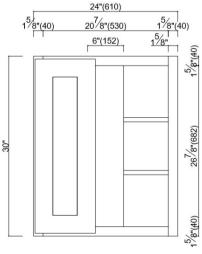
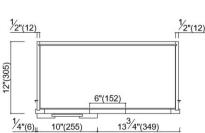


## Brookings Unassembled Shaker Blind Wall Kitchen Cabinet 24x30x12 Espresso







FACE FRAME MATERIAL:

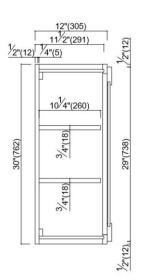
**BACK PANEL MATERIAL:** 

**BACK BRACE MATERIAL:** 

TOE KICK INSET WIDTH:

SIDES MATERIAL:

**BOTTOM MATERIAL:** 



2

Wood

Maple

Plywood

Plywood

Plywood

Mallet Wood Glue

Wood screws, various

Wood

N/A

## **SPECIFICATIONS**

MATERIAL CONSTRUCTION: Wood NUMBER OF SHELVES: WOOD SPECIES: Maple SHELF STYLE: ASSEMBLED DIMENSIONS: 30" H × 24" L × 12" D ADJUSTIBLE SHELVES:

ASSEMBLED DIMENSIONS:  $30" \ H \times 24" \ L \times 12" \ D$  ADJUSTIBLE SHELVES: Yes

ASSEMBLED WEIGHT:  $36.41 \ lbs$ . SHELF ADJUSTIBILITY INCREMENTS: 2.5"KITCHEN CABINET TYPE: Blind Wall SHELF DIMENSIONS:  $22.75" \ W \times 10.25" \ D$ 

MOUNTING TYPE: Wall Mount SHELF THICKNESS: 0.75"

CONSTRUCTION TYPE: Face Frame SHELF MATERIAL: Plywood; Wood

HINGE STYLE: Soft Close

DOOR STYLE: I Solid wood frame shaker door,

reversible

DRAWER DIMENSIONS I: N/A

DRAWER DIMENSIONS 2: N/A

DRAWER DIMENSIONS 3: N/A

DWR BOX MATERIAL: N/A

DWR CONSTRUCTION: N/A

DWR GLIDE: N/A

DWR GLIDE: N/A
FAKE DWR QTY: 0
FAKE DWR LOCATION: N/A

WARRANTY: I-Year limited warranty

LEGAL FOR SALE IN CALIFORNIA: Yes

CARB COMPLIANT: CARB Phase 2

TSCATITLE IV COMPLIANT: Yes





**FASTENER TYPE:** 



TYPE:

TOOLS NEEDED FOR INSTALLATION: Phillips Screwdriver

ORDER CODE: APPROVALS:

JOB: