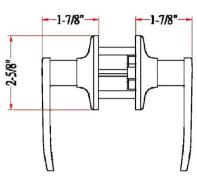
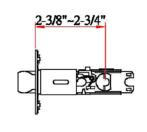
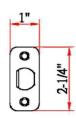


Delavan 2-Way Adjustable Passage Door Handle









SPECIFICATIONS

REKEYABLE?:

MATERIAL CONSTRUCTION:BrassKEYWAY:N/ALOCK FUNCTION:PassageREMOVABLE CORE:No

DEADBOLT FUNCTION:N/ALATCH FACEPLATE 1:Round CornerEXTERIOR MAX PROJECTION:1.88"LATCH BACKSET:Adj; 2-3/8" - 2-3/4"INTERIOR MAX PROJECTION:1.88"LATCH TYPE:2 Way (fixed faceplate)

0.5" KOB VS. LEVER: LATCHBOLT THROW DISTANCE: Lever N/A KNOB DIMENSIONS: N/A # PINS IN CYLINDER: LEVER LENGTH: ANTI-BUMP PIN INSTALLED: 2.94" N/A 2.63" H × 2.63" W × 2.63" D # KEYS INCLUDED: N/A **ROSE DIMENSIONS:**

ROSETTE / ESCUTCHEON SHAPE: Round SPINDLE TYPE: Half-Moon

CROSS BORE:

2.13"

MOUNTING HARDWARE INCLUDED: Yes

EDGE BORE:

1"

TOOLS NEEDED FOR INSTALLATION: Philli

DGE BORE: I" TOOLS NEEDED FOR INSTALLATION: Phillips Screwdriver

HANDING: Reversible **ASSEMBLED WEIGHT:** 1.39 lbs.

WARRANTY: 5-Year limited warranty

No

ANSI CERTIFICATION:

BHMA GRADE:

FIRE RATED:

NO

ADA COMPLIANT:

No







TYPE:
JOB:
ORDER CODE:
APPROVALS: