YOUR AUTHORIZED CONTINENTAL DEALER



TRADITIONAL SERIES CX70 DIRECT VENT GAS FIREPLACE

CONTINENTAL

P:1-866-820-8686 continentalcomfort.com DESIGNED IN

Consult your owner's manual for complete installation instructions, accurate framing dimensions and proper clearances to combustible material. Check all local and national building codes. All specifications are subject to change without prior notice due to on-going product improvements. Products may not be exactly as shown

Build Quality, Build Confidence. continentalcomfort.com



CONTINENTAL

CX70

Clean Face Design

Maximizes the viewing area so the realistic flames and glowing fibers created by the the hand painted PHAZER[™] log set can be enjoyed to the fullest

Exclusive NIGHT LIGHT

Highlights the exquisite detail of the hand painted log set and illuminates the firebox providing a comforting glow year-round even when the flames are extinguished

Remote Control Included

Proflame II hand held remote with optimized performance and easy-to-read display that easily controls all the wonderful features of the fireplace including on/off, flame height and heat output as well as NIGHT LIGHT and premium air circulation blower

FEATURES

- 727 sq. in. viewing area
- Up to 35,000 BTU's
- Premium safety barrier .
- Power venting available to offer even more flexible . installation options
- Dedicated natural gas or propane models
- Fuel-saving electronic ignition with battery backup system
- Flex connector complete with shut off
- Exclusive PHAZER[™] log set and glowing ember bed PHAZERAMIC[™] Burner
- Premium heat activated variable speed blower included

SPECIFICATIONS

CX70	
BTU's (Input)	35,000
Venting	Top* 5" / 8"
Glass Type	Ceramic
Mobile Home Certified	Yes
GLASS VIEWING AREA	
Height	23 11/16"
Width	30 ¹¹ /16″

TRIM AND FRONT OPTIONS



3" Premium Bevelled Trim







Zen Front

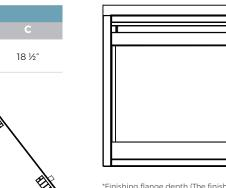
OVERALL UNIT

35"


В


34 %"

С



*Finishing flange depth (The finishing flange defines the perimeter of the fireplace opening). Framing or finishing materials must NEVER encroach inside the finishing flange







Old Town Red[™] Pane

Panels and Brick Kits

Optional MIRRO-FLAME[™] Porcelain Radiant Panels, Newport[™], Old Town Red[™] Standard, Old Town Red[™] Herringbone & Westminster[™] Herringbone Brick Panels