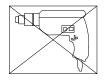
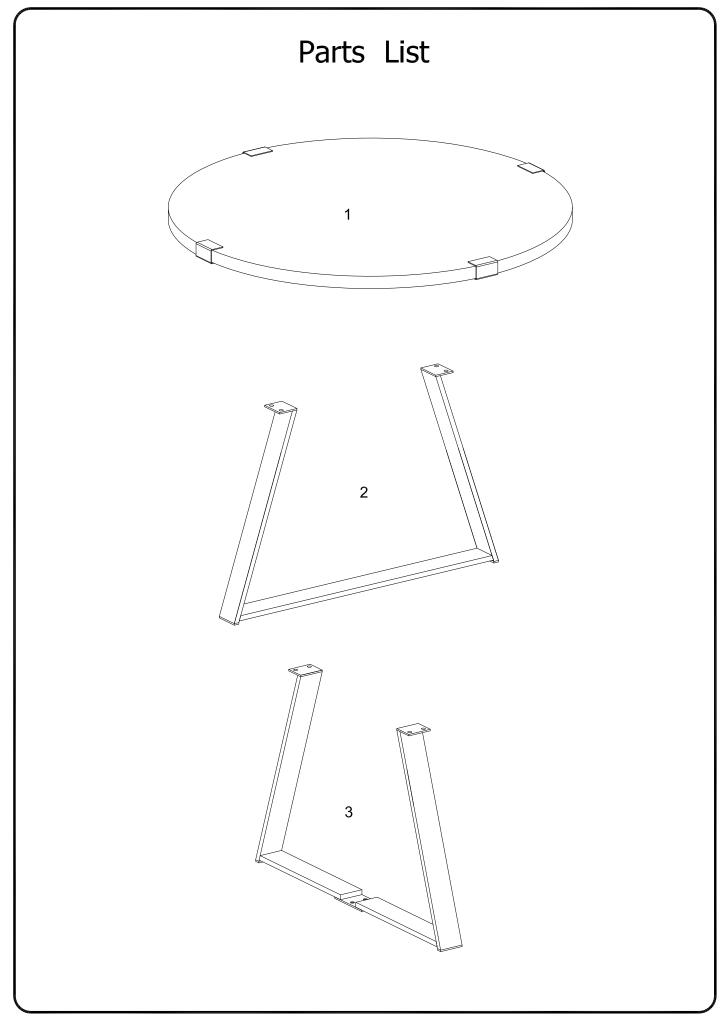


General Assembly Guidelines

- I. Ensure that all parts and hardware are available before beginning assembly.
- II. Follow each step carefully to ensure the proper assembly of this product.
- III. Two people are recommended for ease in the assembly of this product.
- IV. The main type of hardware used to assemble this product is: bolts.
- V. Power tools should not be used to assemble this product .





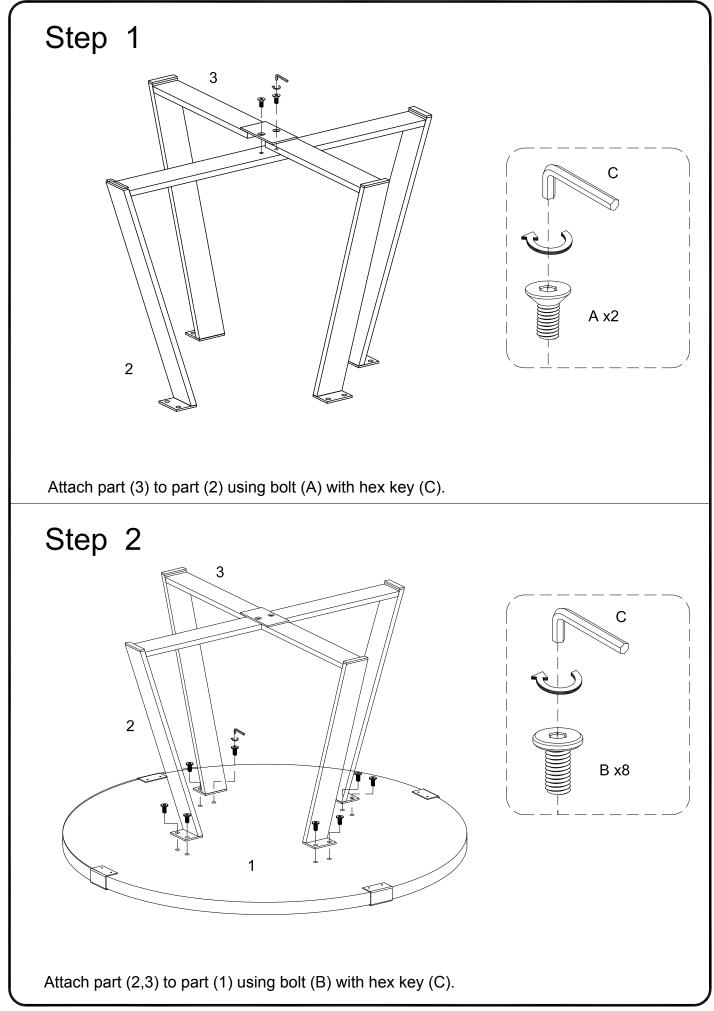
Hardware List

А	M6x10mm	Bolt	2	pcs
В	M6x15mm	Bolt	8	pcs
С	M 4	Hex Key	1	pcs



Philips head screwdriver required for assembly (not included)

The hardware quantities listed above are required for proper assembly. Some extra hardware may also have been included.





Copyright @ 2017, by Walker Edison Furniture Co., LLC. All rights reserved.