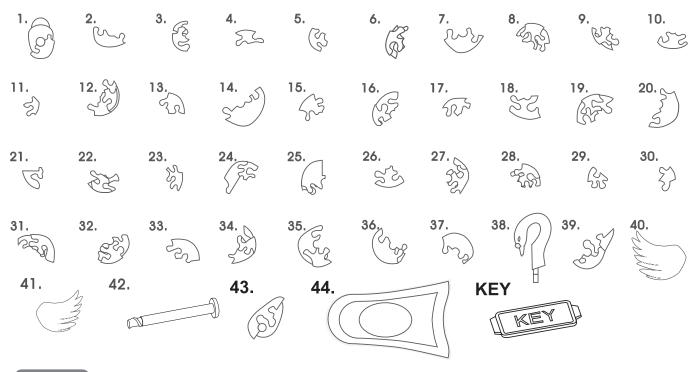


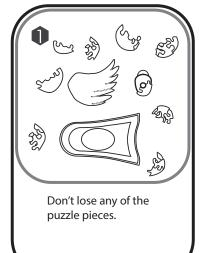
Item # 31084 AGES 12+

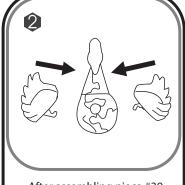
INSTRUCTIONS

- 1. Please count and make sure all pieces are present before assembly.
- 2. The pole pieces are delicate. To prevent damage, do not use excessive force.
- 3. Assemble crystal puzzle by putting the puzzle pieces together in the order shown below.
- 4. Missing a piece? Email info@ugames.com or call (415) 503-1600 with missing piece number.

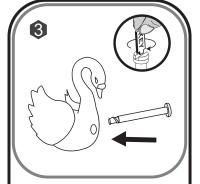


HINTS





After assembling piece #39, insert the wings.



Insert the center pole piece from the front of the Swan and turn it tightly with the enclosed turn key.

