

Item No: W-5686G Fantasy Fields - Crackled Rose Rocking Chair

WARNING

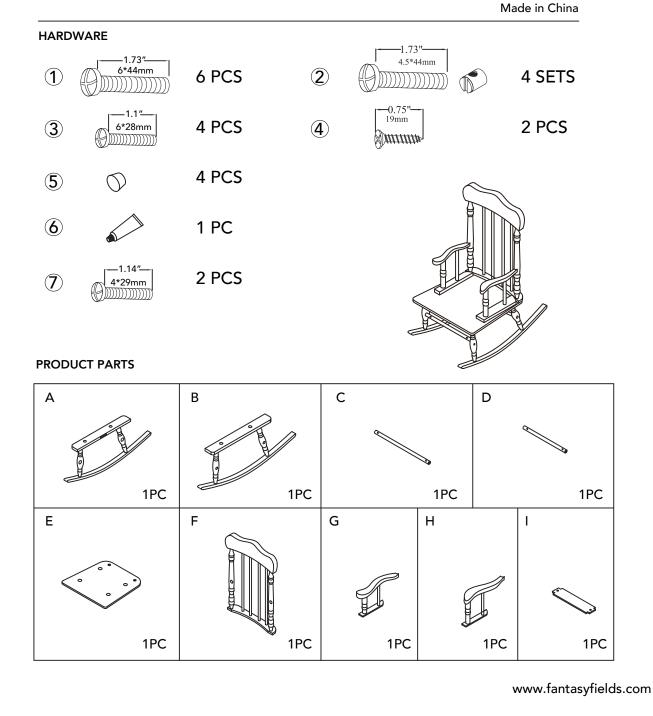
Small parts and sharp points may be present prior to assembly.

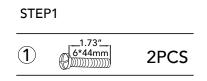
CARE INSTRUCTIONS

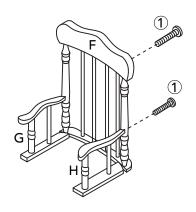
To clean your product, use mild soap and water on adamp cloth. Do not use window cleaners or cleaning abrasives as they will scratch the surface and could damage the protective coating.

CUSTOMER SERVICE

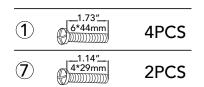
For questions regarding this p roduct, or to receive replacement or missing parts, please contact customer service based on your location. Please have ready the model number and part number(s) located in this assembly instruction sheet when you contact us.

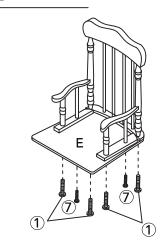




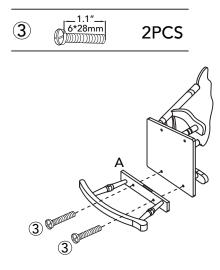


STEP2

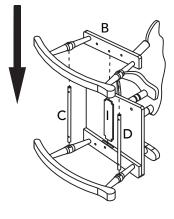




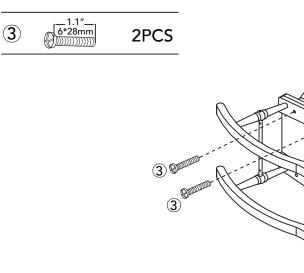
STEP3



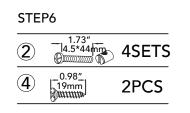
STEP2



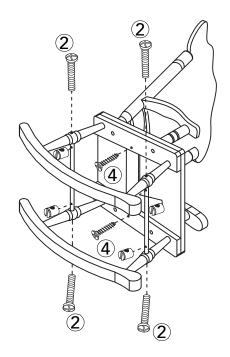
STEP5

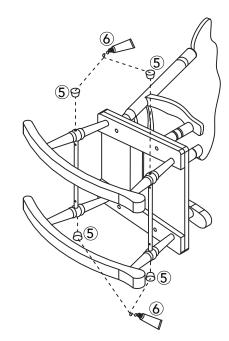


www.fantasyfields.com

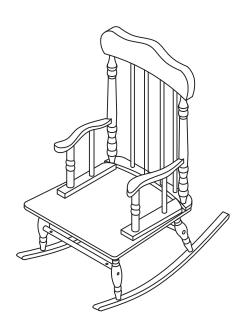


STEP7		
2	Ø	4PCS
4		1PC





STEP8



www.fantasyfields.com