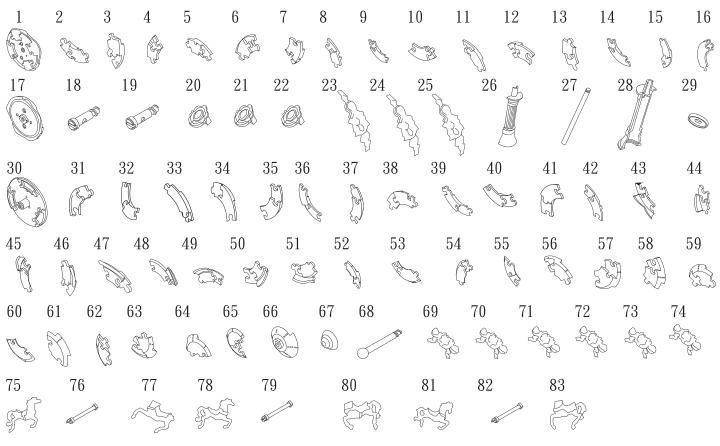
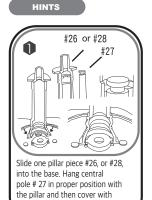
Carousel

Item # 30957

INSTRUCTIONS

- 1. Please count and make sure all pieces are present before assembly.
- 2. The pole pieces are delicate. To prevent damage, do not use excessive force.
- 3. Assemble crystal puzzle by putting the puzzle pieces together in the order shown below.
- 4. Missing a piece? Email info@ugames.com or call (415) 503-1600 with missing piece number.



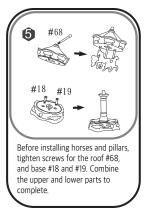


Once both pillar pieces are combined, hold them and rotate clockwise to lock pillar firmly to the base.





pin position, combine properly with poles #76, #79 and #82. Snap poles into the roof.





another pillar piece.

