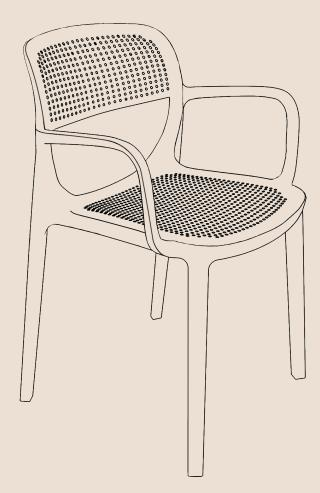


DESIGNED IN CALIFORNIA



OUTDOOR STACKING DINING ARMCHAIR

THANK YOU!

We appreciate you for choosing WestinTrends!

Thank you for letting WestinTrends continue to offer accessible luxury trends, inspired by everyone!

JOIN THE WESTINTRENDS COMMUNITY

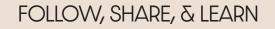
Sign up here:

https://westintrends.com/welcome



OUESTIONS OR COMMENTS?

If you have questions reach out to cs@westintrends.com











PRODUCT REGISTRATION https://westintrends.com/apps/product-registration



ACCESSIBILITY - COMMUNIT V - VALUE - SUSTAINAB

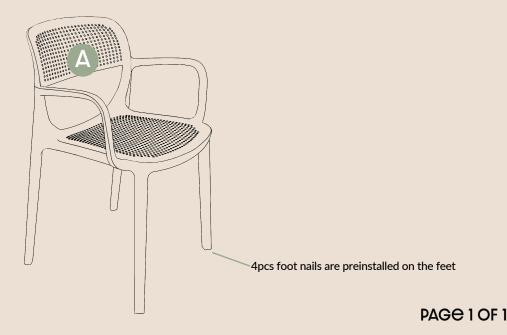
() CARE & MAINTENANCE

- Clean the dust with lukewarm water, mild detergent & soft cloth.
- Do not use or store this item in the proximity of open flame or flammable/combustible chemicals.
- Please do not exceed the weight limitations of this item.
- Do not stand on or use any part of this item as a step ladder.



PRODUCT ASSEMBLY - OVERALL VIEW

Look at the overall view of this chair and learn the exact position of each part to be assembled.



REGISTRATION & REFUND POLICY

https://westintrends.com/apps/product-registration



https://westintrends.com/policies/refund-policy

HAVING TROUBLE

• Not sure how to assemble or missing pieces? Please contact our Customer Service Team for assistance at **cs@westintrends.com**

Have Order #, Part # or SKU ready to speed up customer service!

CLEANING TIPS

REGULAR CLEAN: Use a mixture of warm water and mild soap. Gently scrub the surface with a soft bristle brush to remove any dirt or stains.

QUICK CLEAN: You can simply wipe down the furniture with a damp cloth.

Regular cleaning not only preserves the aesthetic appeal of your furniture but also helps extend its lifespan.

