### SCHOOLHOUSE



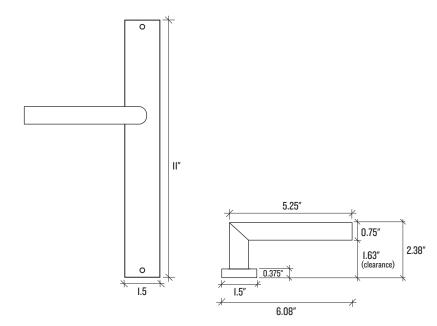
Backset	2-3/8" or 2-3/4"
Compatible Door Thickness	1-1/4"-1-3/4"
Door Prep	Non-Standard; Follow Instructions Carefully
Backplate Dimensions	1.5" W x 11" H
Backplate Thickness	0.375"
Lever Dimensions	5.25" x 0.75" Dia.
Clearance Dimensions	1.63"
Projection	2.38"
Overall Width	6.08"

### Rome Tall Door Set With Otto Lever—Passage

Passage sets are non-locking and are primarily used on interior doors.

Made-to-order and custom assembled to your specifications, the Rome Tall Door Set with Otto Lever is designed and crafted to stand the test of time. Made from solid brass parts and featuring premium finishes and mechanisms, each piece is built by hand to exacting quality standards.

- Made by Emtek, a respected manufacturer with decades of door hardware experience
- · Covered by Manufacturer's Lifetime Limited Warranty
- Assembled in the USA of domestic and imported parts
- $\bullet$  Ships direct from the manufacturer
- Requires non-standard door preparation and installation.
  - · Single narrow 1-1/4" bore hole and 1" edge bore
- Features 28° latch
- Sold as a complete set
- Includes:
  - · Latch plate
  - · Full-lip strike plate
  - · Inside passage half spindle
  - · Mounting screws
- This is made to order and non-returnable



# SCHOOLHOUSE

#### ELECTRIC & SUPPLY CO.





Backset	2-3/8" or 2-3/4"
Compatible Door Thickness	1-1/4"-1-3/4"
Door Prep	Non-Standard; Follow Instructions Carefully
Backplate Dimensions	1.5" W x 11" H
Backplate Thickness	0.375"
Lever Dimensions	5.25" x 0.75" Dia.
Clearance Dimensions	1.63"
Projection	2.38"
Overall Width	6.08"

#### **Finish Options**



Satin







Satin

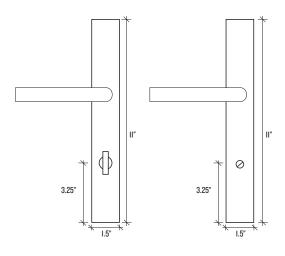
### Nickel (SN)

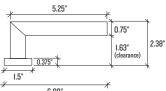
### Rome Tall Door Set With Otto Lever-Privacy

Privacy door sets lock with a thumbturn and are primarily used on bedroom and bathroom doors.

Made-to-order and custom assembled to your specifications, the Rome Tall Door Set with Otto Lever is designed and crafted to stand the test of time. Made from solid brass parts and featuring premium finishes and mechanisms, each piece is built by hand to exacting quality standards.

- · Made by Emtek, a respected manufacturer with decades of door hardware experience
- · Covered by Manufacturer's Lifetime Limited Warranty
- · Assembled in the USA of domestic and imported parts
- Ships direct from the manufacturer
- · Requires non-standard door preparation and installation.
- Two narrow 1-1/4" bore holes and 1" edge bores; 3-3/8" center-tocenter hole spacing
- · Features 28° latch
- Sold as a complete set
- Includes:
  - · Latch plate
  - · Full-lip strike plate
  - · Thumbturn privacy components and strike plate
  - · Inside passage half spindle
  - · Mounting screws
- This is made to order and non-returnable





Portland Flagship 2181 NW Nicolai Street, Portland, OR 97210 P: 503-230-7113

New York 27 Vestry Street, New York, NY 10013 P: 212-226-6113

# SCHOOLHOUSE ELECTRIC & SUPPLY CO.



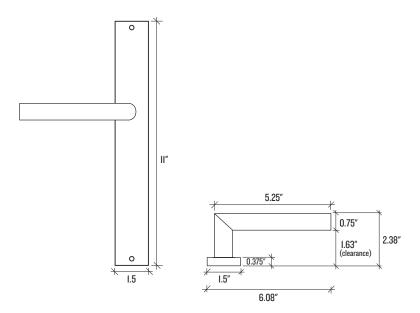
Backplate Dimensions	1.5" W x 11" H
Backplate Thickness	0.375"
Lever Dimensions	5.25" x 0.75" Dia.
Clearance Dimensions	1.63"
Projection	2.38"
Overall Width	6.08"

### Rome Tall Door Set With Otto Lever— Dummy, Non-Keyed


Dummy sets are non-turning and balance the look of double doors. Proportions of non-keyed dummy sets match those of Passage sets.

Made-to-order and custom assembled to your specifications, the Rome Tall Door Set with Otto Lever is designed and crafted to stand the test of time. Made from solid brass parts and featuring premium finishes and mechanisms, each piece is built by hand to exacting quality standards.

- Made by Emtek, a respected manufacturer with decades of door hardware experience
- Covered by Manufacturer's Lifetime Limited Warranty
- Assembled in the USA of domestic and imported parts
- Ships direct from the manufacturer
- · Non-standard door prep required
- · Sold as a complete set
- Includes mounting screws
- · This is made to order and non-returnable



#### **Finish Options**



Portland Flagship 2181 NW Nicolai Street, Portland, OR 97210 P: 503-230-7113 New York 27 Vestry Street, New York, NY 10013 P: 212-226-6113

# SCHOOLHOUSE

#### ELECTRIC & SUPPLY CO.





Backset	2-3/8" or 2-3/4"
Compatible Door Thickness	1-1/4"-1-3/4"
Door Prep	Non-Standard; Follow Instructions Carefully
Backplate Dimensions	1.5" W x 11" H
Backplate Thickness	0.375"
Lever Dimensions	5.25" x 0.75" Dia.
Clearance Dimensions	1.63"
Projection	2.38"
Overall Width	6.08"

#### Finish Options







Brass (SB) (FB)

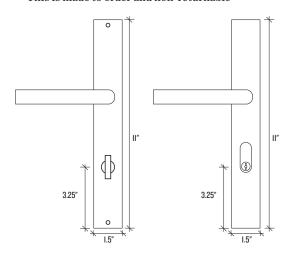
Portland Flagship 2181 NW Nicolai Street, Portland, OR 97210 P: 503-230-7113

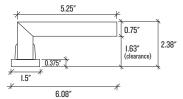
### Rome Tall Door Set With Otto Lever-Keyed

Keyed sets lock with a single cylinder deadbolt and are primarily used on exterior doors.

Made-to-order and custom assembled to your specifications, the Rome Tall Door Set with Otto Lever is designed and crafted to stand the test of time. Made from solid brass parts and featuring premium finishes and mechanisms, each piece is built by hand to exacting quality standards.

- Made by Emtek, a respected manufacturer with decades of door hardware experience
- Covered by Manufacturer's Lifetime Limited Warranty
- Assembled in the USA of domestic and imported parts
- · Ships direct from the manufacturer
- Requires non-standard door preparation and installation.
  - Two narrow 1-1/4" bore holes and 1" edge bores; 3-3/8" center-to-center hole spacing
- Features 28° latch
- Features Schlage C Keyway and includes 2 keys
- Sold as a complete set
- Includes:
  - · Latch plate
  - · Full-lip strike plate
  - · Deadbolt strike plate
  - · Inside passage half spindle
  - · Mounting screws
- This is made to order and non-returnable





New York 27 Vestry Street, New York, NY 10013 P: 212-226-6113



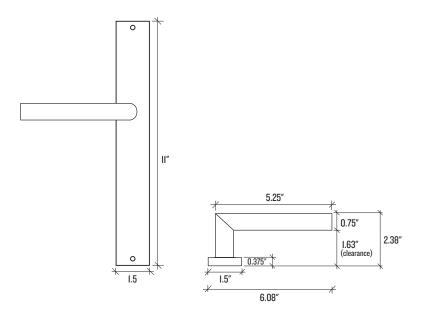
Backplate Dimensions	1.5" W x 11" H
Backplate Thickness	0.375"
Lever Dimensions	5.25" x 0.75" Dia.
Clearance Dimensions	1.63"
Projection	2.38"
Overall Width	6.08"

### Rome Tall Door Set With Otto Lever— Dummy, Keyed

Dummy sets are non-turning and balance the look of double doors. Proportions of keyed dummy set match those of Keyed sets.

Made-to-order and custom assembled to your specifications, the Rome Tall Door Set with Otto Lever is designed and crafted to stand the test of time. Made from solid brass parts and featuring premium finishes and mechanisms, each piece is built by hand to exacting quality standards.

- Made by Emtek, a respected manufacturer with decades of door hardware experience
- Covered by Manufacturer's Lifetime Limited Warranty
- · Assembled in the USA of domestic and imported parts
- Ships direct from the manufacturer
- · Non-standard door prep required
- · Sold as a complete set
- Includes mounting screws
- · This is made to order and non-returnable



#### **Finish Options**



Portland Flagship 2181 NW Nicolai Street, Portland, OR 97210 P: 503-230-7113 New York 27 Vestry Street, New York, NY 10013 P: 212-226-6113