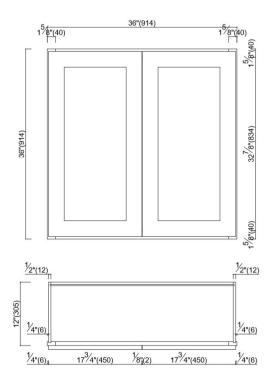
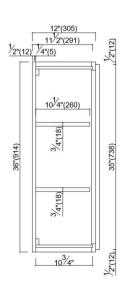


Brookings Fully Assembled Shaker Wall Kitchen Cabinet 36x36x12 Espresso







SPECIFICATIONS

ASSEMBLED WEIGHT:

MATERIAL CONSTRUCTION: Wood **WOOD SPECIES:** Maple

36" H x 36" L x 12" D ASSEMBLED DIMENSIONS:

77.81 lbs.

KITCHEN CABINET TYPE: Wall MOUNTING TYPE: Wall Mount **CONSTRUCTION TYPE:** Face Frame

Soft Close **HINGE STYLE:**

2 Solid wood frame shaker DOOR STYLE:

NUMBER OF DRAWERS: 0 DRAWER DIMENSIONS I: N/A **DRAWER DIMENSIONS 2:** N/A **DRAWER DIMENSIONS 3:** N/A **DWR BOX MATERIAL:** N/A **DWR CONSTRUCTION:** N/A

DWR GLIDE:

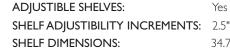
FAKE DWR QTY: **FAKE DWR LOCATION:** N/A

WARRANTY: I-Year limited warranty

LEGAL FOR SALE IN CALIFORNIA:

CARB COMPLIANT: CARB Phase 2

TSCATITLEVI COMPLIANT:



NUMBER OF SHELVES:

SHELF STYLE:

34.75" W x 10.25" D

2

Wood

SHELF THICKNESS: 0.75"

SHELF MATERIAL: Plywood; Wood

FACE FRAME MATERIAL: Maple SIDES MATERIAL: Plywood **BOTTOM MATERIAL:** Plywood **BACK PANEL MATERIAL:** Plywood **BACK BRACE MATERIAL:** Wood N/A TOE KICK INSET WIDTH:







TYPE: JOB:

ORDER CODE: APPROVALS: