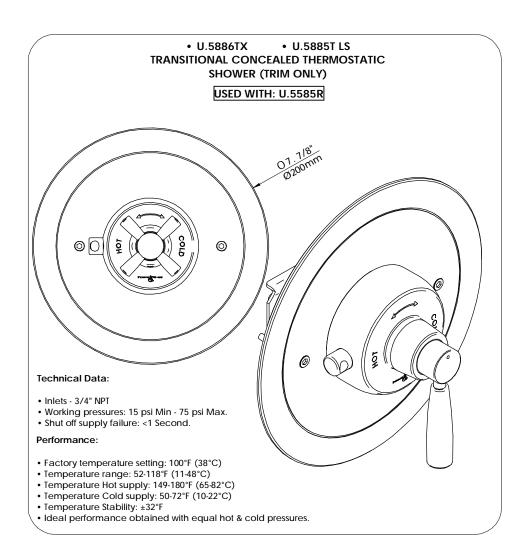
The Transitional Bathroom Collection Installation & User Guide



Congratulations on the purchase of your Perrin & Rowe bathroom tapware. Correctly installed and with sensible care, this product will give you many years of trouble free service.

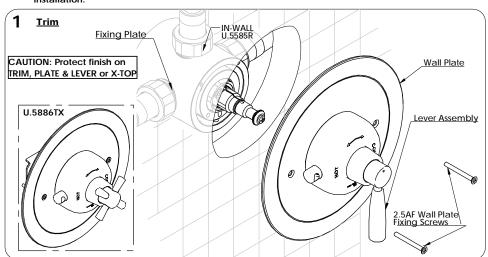
IMPORTANT INFORMATION

Before you proceed... We recommend you engage the services of a registered plumber to install this product.

In addition to the guide below it is essential that the written information overleaf is carefully read and understood.

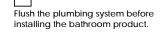
Preparation Check Box for Installer

Please check that the contents of your Perrin & Rowe Shower Trim set are complete. Please check before you install the product that there is no damage to the contents as we cannot accept any responsibility after installation.



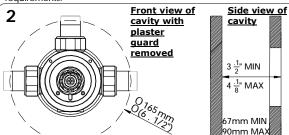
Preparation Check Box for Installer - Wall Mounted

We recommend that the hot and cold supplies should have conveniently placed isolating valves to accomodate any servicing requirements.

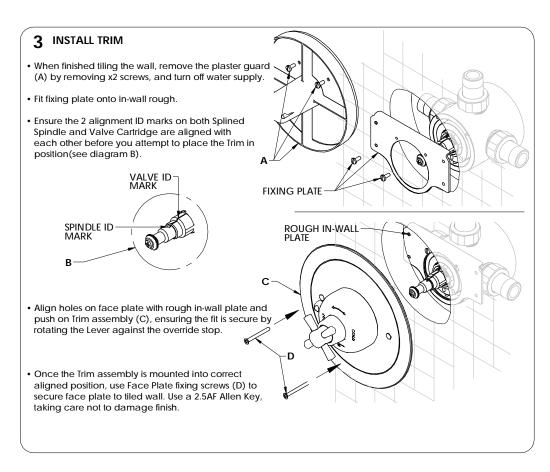




Prepare cavity to sizes shown below.

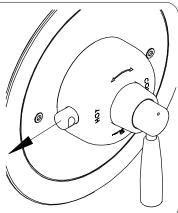


At this stage ENSURE the ROUGH is correctly installed (In-Wall) - Valve Body: U.5585R (pictured above & left), before attempting this Trim installation.



OPERATION

- $\bullet \ \ \text{The temperature is adjusted by rotating the Lever/X-Top either left or right.}$
- Rotate the seperate flow control lever anti-clockwise a quarter turn to activate the shower flow.
- The thermostatic cartridge has been set to give a temperature of 100°F (38°C), this is when the temperature control lever is in the vertical position.
- A hotter shower can be achieved by pulling out the temperature override mechanism (see diagram) and rotating the lever anti-clockwise, up to 118°F (48°C).
- Anti-Scald: The Thermo cartridge will automatically shut down completely on failure of either the hot or cold supply. This is to safe guard children or the elderly. Cartridge will reactivate when failure has been corrected.



ROHL WARRANTY POLICY

All products supplied by ROHL carry warranties against manufacturing defects.

Perrin & Rowe products carry a Limited Lifetime Warranty.

ROHL LLC will provide free of charge, as its options, replacement part(s) or product (or a comparable alternative product) to replace those which have proven defective in materials or workmanship.

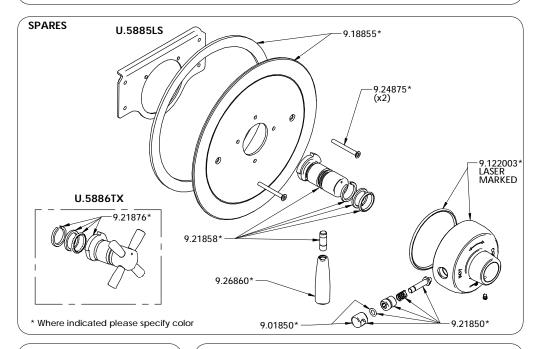
For full ROHL LLC WARRANTY please contact ROHL or visit www.rohlhome.com

CARE & MAINTENANCE

Wipe down after use to avoid water spotting and mineral build up.

Occasional cleaning with warm soapy water, followed by a polish with a soft cloth is all that is required to keep the plated finish in good condition.

Do not use proprietary abrasive liquids, powders, or pads to clean the shower mixer. Do not use any products with ammonia bleach or limescale remover. You will damage the plated finish and void your guarantee.



SPARE PARTS & SERVICE

Authertic Luxury for Kitchen and Bath*
3 Parker
Irvine
CA 92618
(714) 557-1933

www.rohlhome.com

Perrin & Rowe products are manufactured in the UK, using the latest technology and built to the highest quality standards.

We would like to thank you for purchasing a Perrin & Rowe product and take this opportunity to invite you to look at other luxury products by us. Please contact us to recieve our latest catalogue.