Engineering Specification

Job Name	Contractor
Job Location	Approval
Engineer	Contractor's P.O. No.
Approval	Representative

Big Bubba[®] Filter Cartridges and Housings

Residential and Commercial Cartridge Filtration

Connection Sizes: 2"

Flow Rates: Up to 150 gpm (567 lpm)

Watts® Big Bubba® filter cartridges and housings are an ideal choice for the reduction of sediment, chlorine, and other contaminants in water. They are suitable for residential and commercial applications with peak flow rates up to 150 gpm (567 lpm) for sediment reduction and peak flow rates up to 15 gpm (56 lpm) for chlorine reduction. If higher flow rates are required, multiple housings can be installed in parallel.

Watts Big Bubba advantages:

- No corrosion
- More economical than steel
- No backwashing/no wasted water
- No electricity
- Light weight
- Simple operation
- High flow and capacity

Four types of filter cartridges are offered:

Pleated - Sediment Reduction

Melt Blown - Sediment Reduction

Pleated Activated Carbon - Chlorine Taste & Odor Reduction

Activated Carbon Block - Lead/PFOS & PFOA/Cysts/Chlorine Taste & Odor Reduction

Applications for Big Bubba filter cartridges and housings include whole home, commercial and industrial, municipal, agriculture, aquariums, hotel, hospital, car wash, metal finishing and plating, food and beverage and much more.

A WARNING

Do not use with water that is microbiologically unsafe or of unknown quality without adequate disinfection before or after the system.



Series Big Bubba

Features

- Filter housing is constructed of glass reinforced polypropylene for excellent corrosion resistance and durability
- Union style PVC plumbing connections for fast installation and removal
- Dual outlets to accommodate a multitude of plumbing configurations
- Housing drain port
- Single cartridge to replace for quick and easy service
- 4 Filter cartridge types to choose from
- Double O-ring filter cartridge end seal prevents filter bypass
- High Flow Rates- Up to 150 gpm for sediment (Pleated) and 15 gpm for dechlorination (Pleated Activated Carbon)
- 140,000 Gallon chlorine capacity (Pleated Activated Carbon)
- Cartridge only needs 1/4 turn to lock into position
- Includes inlet water pressure gauge
- Includes concrete anchors

Standards

Filter Housing- Certified to NSF/ANSI 61



Specifications

A Watts Series Big Bubba® cartridge filter housing Model Number PWWJCHSG shall be installed on the building's main water line just after it enters the building. The installation point shall be after any backflow prevention or pressure regulating valves. Other installation options are to install the filter housing just before the plumbing equipment needing the protection of filtered water. In installations where the dedicated cold water make up to a water heater is the installation point, a backflow preventer and a thermal expansion tank must be installed as well. The filter housing shall be installed with a bypass valve to allow for shut down and servicing without interrupting the water supply to the building. The filter housing shall use a single replaceable filter cartridge. The filter housing shall be constructed of glass reinforced polypropylene, have 2" female socket weld PVC union plumbing connections, and a filter housing drain port. The filter housing shall have a removable lid for replacing the filter cartridge. The filter cartridge shall engage and secure into the filter housing with a 90° degree turn and shall have a double O-ring end seal to prevent bypassing of unfiltered water around the filter cartridge. The filter cartridge shall be a [[pleated [1][5][20][50][150] micron]], [[melt blown [1][5][20][50] micron]], [[pleated activated carbon 5 micron]] [[activated carbon 0.5 micron]] The filter system shall not require electricity or water for backwashing. The feed water pressure must not exceed 125psi (8.6 bar). Water temperature must not fall below 34°F or exceed 125°F at 80psi (1 - 52°C).

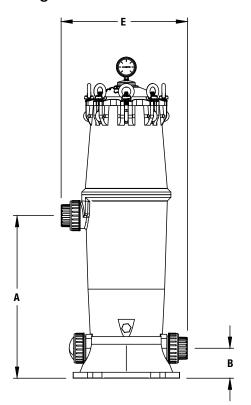
Feed Water Guidelines

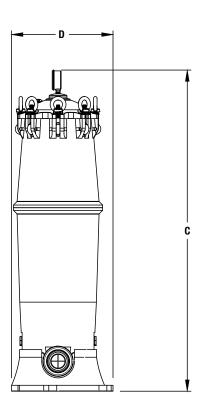
Water Pressure Maximum 125psi (8.6 bar)

Min/Max Water Temperature . . . 34 to 125°F / 1 to 52°C (125°F / 52°C at 80psi maximum pressure)

For all other guideline information please contact your Watts representative.

Dimensions - Weights





MODEL NO.	DIMENSIONS								WEI	GHTS		
'	1	1		В	(*	[)	E			
	in.	mm	in.	mm	in.	mm	in.	mm	in.	mm.	lbs	kgs
PWWJCHSG	21%	549	4	102	42%	1082	13½	343	16¾	426	39	18

^{*}Allow 36" of space above filter housing lid to facilitate filter cartridge replacement.

Specifications

Big Bubba Cartridge Filter Housing

HOUSING	DATA
Body	Glass reinforced PP
Gauge port	1/4" FNPT brass reinforced
Swing bolts	304 stainless steel
O-ring (lid)	EPDM
Inlet/Outlet Connections	2" slip PVC female
Overall height	42.7"
Width (vessel OD)	15.4"
Maximum temperature	125°F (52°C) @ 80 PSI
Maximum working pressure	125psi (8.6 bar)

Big Bubba Filter Cartridges

CARTRIDGE	DATA
Max. flow rate* (Pleated)	150 GPM* (34 M3/hr.)
Max. flow rate (Melt Blown)	100 GPM (22.7 M3/hr.)
Max. flow rate (Activated Carbon Pleated)	15 GPM (3.4 M3/hr.)
Max. flow rate (Activated Carbon Block)	4 GPM (0.9 M3/hr.)
Cartridge end caps	Glass reinforced PP
O-rings (cartridge)	EPDM

^{*} Highly dependent on micron rating, solids content and other factors. Please see pressure drop chart below.

Specifications

Big Bubba Filter Cartridges

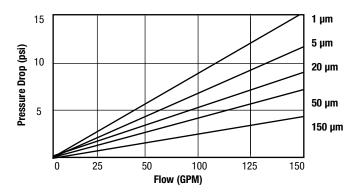
CARTRIDGE	PLEATED	MELT BLOWN	ACTIVATED CARBON PLEATED	ACTIVATED CARBON BLOCK
Media	PP*, PP Mesh**	PP	Pleated Activated Carbon	Activated Carbon Block
End caps	PP + FG	PP + FG	PP + FG	PP + FG
Center tubes	PP	PP	PP	NA
Maximum flow rate (GPM)	150	100	15	4
Maximum temperature	125°F (52°C)	125°F (52°C)	125°F (52°C)	125°F (52°C)
Maximum°∆P (psi)	30	40	30	40
Chemical resistance	Excellent	Excellent	Not a factor (for water only)	Not a factor (for water only)
Length (media)	261/4"	261/4"	261/4"	26¼"
0-rings (dual)	EPDM	EPDM	EPDM	EPDM
Shipping weight (lbs.)	5	5	5	20
Carton dimensions	7" x 7" x 31"	7" x 7" x 31"	7" x 7" x 31"	10.75" x 10.75" x 35"
Micron ratings	1* & 5*, 20*, 50*, 150**	1, 5, 20, 50	5	0.5

^{*}Polypropylene fabric

Note: Flow rates are based on each specific application, micron rating, solids content and a number of other factors. End user should consider these factors when selecting the filter housing (or number of filter housings) needed for their particular requirement.

Low Pressure Drop

Big Bubba cartridge filter systems are designed to minimize pressure drop, by using 2" pipe fittings and large diameter center tubes. (See chart below for pressure drop data using pleated cartridges.)



Pleated Sediment Filter Cartridge Flow Rate

Parallel Installation

Parallel installations are recommended to achieve high flow rates, by installing filters on a common manifold, feeding all filters installed in a row.



Series installations are recommended for applications such as surface water filtration, where cartridges having different micron ratings are used.



For filter material of construction, see Big Bubba Specifications chart below.

^{**}Polypropylene mesh screen

Ordering Information

Filter Housings

MODEL NO.	ORDERING CODE	DESCRIPTION		SPACE Required	WEIGHT	
				WXDXH	LBS	KGS
PWWJCHSG	7100301	Big Bubba Filter Housing 2" with Gauge Port Lid and Pressure Gauge	2"	20" x 20" x 45"	39	18



Four Filter Cartridge Types

Pleated Cartridges

Ideal for more critical applications, offering greater efficiency and more surface area for greater throughput and reduced cost.

Melt Blown Cartridges

Melt blown Polypropylene cartridges are recommended when depth filtration is necessary for the reduction of soft particulate.

Activated Carbon Pleated Cartridge

Activated carbon reduces chlorine tastes, odors and sediment. Ideal for whole home treatment to 15 GPM offering 140,000 gallon capacity.

Activated Carbon Block Cartridge

Big Bubba Carbon Block Filter Cartridge for the Reduction of Lead, PFOS/PFOA, Cysts, and Chlorine Taste & Odor is ideal for whole home point of entry applications.

NOTICE

The information contained herein is not intended to replace the full product installation and safety information available or the experience of a trained product installer. You are required to thoroughly read all installation instructions and product safety information before beginning the installation of this product.

Filter Cartridges

	•					
MODEL NO.	ORDERING	MEDIA	MICRON	PER	WEI	GHT
MODEL NO.	CODE	TYPE	RATING	CASE	LBS	KGS
PWWJCP1	7100303	Pleated PP	1	1	5	2.3
PWWJCP5	7100304	Pleated PP	5	1	5	2.3
PWWJCP20	7100305	Pleated PP	20	1	5	2.3
PWWJCP50	7100306	Pleated PP	50	1	5	2.3
PWWJCM150	7100307	Pleated PP Mesh	150	1	5	2.3
PWWJCMB1	7100308	Melt Blown PP	1	1	5	2.3
PWWJCMB5	7100309	Melt Blown PP	5	1	5	2.3
PWWJCMB20	7100310	Melt Blown PP	20	1	5	2.3
PWWJCMB50	7100311	Melt Blown PP	50	1	5	2.3
PWWJCAC5	7100312	Carbon Pleated	5	1	5	2.3
BB-C100	7100980	Carbon Block	0.5	1	20	9

Note: 5, 20, 50 and 150 micron pleated cartridges are cleanable and reusable to reduce costs.

MODEL NO.	ORDERING	MAX. FLOW	MAX	MAX. CHLORINE
	CODE	Rate	Capacity	REDUCTION
PWWJCAC5	7100312	15 GPM	140,000 Gals.	90%

Note: Maximum flow rate, capacity and chlorine reduction values listed above are estimates based on Watts' internal testing. Due to variances in feedwater quality and application variables, your results may differ.

MODEL NO.	ORDERING CODE	MAX. FLOW RATE	MAX CAPACITY	CONTAMINANTS REDUCED
BB-C100	7100980	4 GPM	84,480 Gals.	Lead, PFOS/ PFOA, Cysts,
				Chlorine

Note: Using filter cartridge model number BB-C100 within an existing installed Big Bubba filter housing model number PWWJCHSG, to achieve the reductions and capacities stated above, requires the purchase of Volumetric Flow Monitor model number BB-M100. The BB-C100 Filter Cartridge, together with BB-M100 Volumetric Flow Monitor and PWWJCHSG Filter Housing, is certified for the reduction of Lead, PFOS/PFOA, Cysts, and Chlorine Taste & Odors. For new installations purchase Model BB-S100 System which includes PWWJCHSG, BB-C100 and BB-M100. See Watts Engineering Specification Sheet # ES-WQ-BB-S100 for additional BB-S100 system performance information.

Components

MODEL NO.	ORDERING CODE	DESCRIPTION
BB-ADAPTER	7300002	Plumbing Adaptor 2" PVC Grey
BB-COUPLER-OR	7300004	0-ring for Filter Housing Coupler
BB-DPOR	7300006	O-ring for Drain Plug
BB-DRAINPLUG	7300007	Drain Plug ½" NPT
BB-ENDCAP	7300616	Filter Housing Coupler Cap 2" PVC Grey
BB-NUT	7300010	Plumbing Adapter Union Nut
BB-ORING-E	7300009	Filter Housing Lid O-ring
BB-PR-ASSY	7300011	Pressure Relief Button Assembly

NOTICE

Flow rates, dimensions, and capacities are per housing. Pipe size, system size, and space requirements are in inches.



USA: T: (800) 224-1299 • F: (978) 794-1848 • Watts.com Canada: T: (888) 208-8927 • F: (905) 481-2316 • Watts.ca Latin America: T: (52) 55-4122-0138 • Watts.com

ES-WQ-PW-WJC 2116 © 2021 Watts