
# INSTRUCTION MANUAL



Outdoor Stacking Dining Side Chair

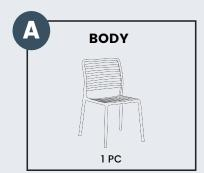
# (!) CARE & MAINTENANCE

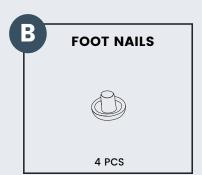
- Clean the dust with lukewarm water, mild detergent & soft cloth.
- Do not use or store this item in the proximity of open flame or flammable/combustible chemicals.
- Please do not exceed the weight limitations of this item.
- Do not stand on or use any part of this item as a step ladder.

### **TOOLS REQUIRED**



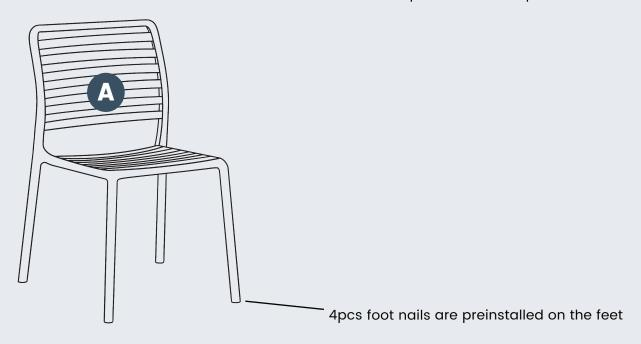
### **PARTS**





# PRODUCT ASSEMBLY - OVERALL VIEW

Look at the overall view of this chair and learn the exact position of each part to be assembled.



# **CLEANING TIPS**

**REGULAR CLEAN:** Use a mixture of warm water and mild soap. Gently scrub the surface with a soft bristle brush to remove any dirt or stains.

QUICK CLEAN: You can simply wipe down the furniture with a damp cloth.

Regular cleaning not only preserves the aesthetic appeal of your furniture, but also helps extend its lifespan.