

Project Name:	
Location:	
Item #:	Qty:
Model:	

# COUNTERTOP MERCHANDISER REFRIGERATORS - GLASS DOOR



MODEL: MXM1-2RHC MXM1-3.5RHC



MXM1-2RHC



MXM1-3.5RHC

#### **ELECTRIC** -

115V / 60Hz / 1Ph (230V / 50-60Hz / 1Ph is available as an option) 6' (2m) NEMA 5-15P cord set included



NEMA 5-15P

#### **3RD PARTY APPROVALS**



Certified to ANSI NSF 7







**EPA Compliant** 

DOE 2017 Compliant

### Certified to ANSI UL 471 MAXX COLD WARRANTY (USA / CANADA) -

Contact Maxx Cold for warranty statement at TechnicalServices@TheLegacyCompanies.com or 877.368.2797 Maxx Cold Countertop Merchandiser Refrigerators are designed with a glass door to enhance product display. These energy efficient units include simple to use, programmable solid state digital controls that deliver accurate temperature regulation to preserve freshness and prolong product shelf life.

#### FEATURES AND CONSTRUCTION -

- Constructed of white painted steel exterior and ABS interior
- Mutli-pane, self-closing glass door with magnetic compression gaskets
- Interior LED lighting
- Bottom mounted compressor
- Adjustable heavy-duty PE-coated wire shelves
- Four (4) adjustable leveling feet
- Digital controls with LED temperature display
- Manual defrost cycle
- Provided with lock and key set for security
- Foamed urethane insulation to improve temperature regulation
- Equipped with integrated condensate evaporator therefore no drain line connection is needed

#### NOMINAL STORAGE CAPACITY -

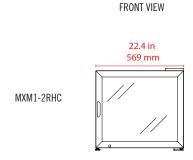
MXM1-2RHC......2.1 Cu Ft (59.5 L) 

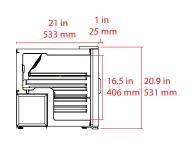
#### TEMPERATURE —

Digitally controlled refrigeration system maintains optimum storage temperature

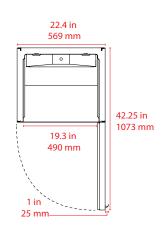


## COUNTERTOP MERCHANDISER REFRIGERATORS - GLASS DOOR





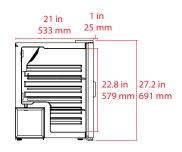
SIDE VIEW

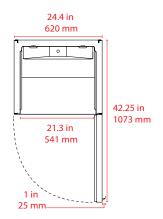


TOP VIEW

MXM1-3.5RHC







MODEL	EXTERNAL DIMENSIONS	INTERNAL Dimensions	NOMINAL Capacity	HOLDING Temperature Range	AMP Draw	UNIT WEIGHT	REFRIGERANT And Charge Size	DOORS / Shelves	ELECTRICAL
MXM1-2RHC	22.4" x 22" x 20.9" (569 x 558 x 531 mm)	19.3" x 17.3" x 16.5" (490 x 439 x 406 mm)	2.1 Cu Ft (59.5 L)	33°F to 41°F (1°C to 5°C)	1.2A	94.8 lbs (43 kg)	R-600A 1.41 oz (40 g)	1/2	115V / 60Hz / 1Ph
MXM1-3.5RHC	24.4" x 22" x 27.2" (620 x 558 x 691 mm)	21.3" x 17.7" x 22.8" (541 x 450 x 579 mm)	3.5 Cu Ft (102 L)	33°F to 41°F (1°C to 5°C)	1.2A	117 lbs (53 kg)	R-600A 1.76 oz (50 g)	1/3	115V / 60Hz / 1Ph

#### **INSTALLATION** -

• Units are equipped with leveling feet.