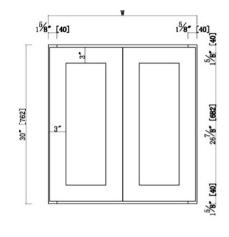
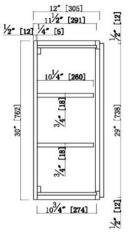



## Brookings Fully Assembled Shaker Tall Wall Kitchen Cabinet 30x30x12 Espresso









NUMBER OF SHELVES:

ADJUSTIBLE SHELVES:

**SHELF DIMENSIONS:** 

FACE FRAME MATERIAL:

**BACK PANEL MATERIAL:** 

**BACK BRACE MATERIAL:** 

TOE KICK INSET WIDTH:

SHELF THICKNESS:

SHELF MATERIAL:

SIDES MATERIAL:

**BOTTOM MATERIAL:** 

SHELF ADJUSTIBILITY INCREMENTS:

SHELF STYLE:

W3630	36"
W3330	33"
W3030	30"
W2730	27"
W2430	24"
Item Name	w

2

Flat

2.5"

0.75"

Plywood

Plywood

Plywood

Plywood

Wood N/A

Solid Maple

28.5" W × 10.25" D

## **SPECIFICATIONS**

MATERIAL CONSTRUCTION: Wood
WOOD SPECIES: Maple

**ASSEMBLED DIMENSIONS:** 30"  $H \times 30$ "  $L \times 12$ " D

ASSEMBLED WEIGHT: 30 lbs.

KITCHEN CABINET TYPE: Wall

MOUNTING TYPE: Wall Mount

CONSTRUCTION TYPE: Face Frame

HINGE STYLE: Soft Close

**DOOR STYLE:** 2 Wood shaker doors

NUMBER OF DRAWERS: 0
DRAWER DIMENSIONS I: N/A
DRAWER DIMENSIONS 2: N/A
DRAWER DIMENSIONS 3: N/A
DWR BOX MATERIAL: N/A
DWR CONSTRUCTION: N/A

**DWR GLIDE:** 

FAKE DWR QTY: 0
FAKE DWR LOCATION: N/A

WARRANTY: I-Year limited warranty

LEGAL FOR SALE IN CALIFORNIA: Ye

CARB COMPLIANT: CARB Phase 2

TSCA TITLE VI COMPLIANT: Ye







TYPE: JOB:

ORDER CODE: APPROVALS: