

LIMITED WARRANTY CONTINUED

Except for warranties of title and the limited express warranties set forth above. PERFORMANCE TOOL® makes no express or implied warranties of any kind with respect to its products. In particular, PERFORMANCE TOOL® makes no implied warranty of merchantability and no implied warranty of fitness for any particular purpose, except that for goods purchased primarily for personal family or household use and not for commercial or business use. PERFORMANCE TOOL® makes an implied warranty of merchantability (and, if otherwise applicable, an implied warranty of fitness for a particular purpose), but only for the particular qualities or characteristics, and for the duration, expressly warranted above.

The laws on limitation of implied warranties may differ from state to state, so the above limitations may not apply in all cases.

PERFORMANCE TOOL® shall not be liable for consequential, incidental or special damages resulting from or in any manner related to any product, or to the design, use, or any inability to use the product. The sole and exclusive remedy for a defective product or part shall be the repair, or replacement thereof as provided above. The laws on limitation of remedies or on consequential, incidental or special damages may vary from state to state, so the above limitations may not apply in all cases.

P.O. Box 88259 • Tukwila, WA 98138 • 1-800-497-0552 Made in Taiwan • © Copyright 2022 • www.wilmarllc.com

FEATURES

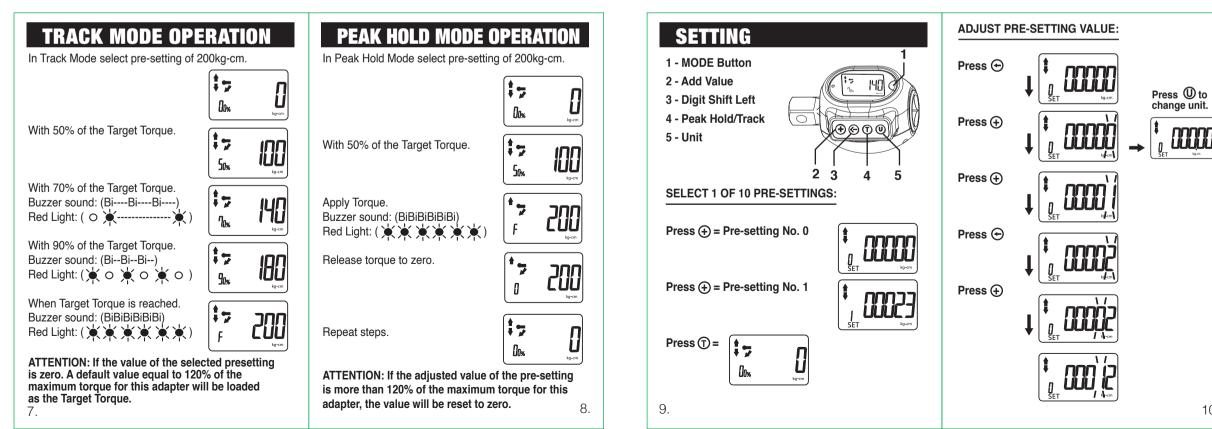
- 1/2 in. Dr. digital torgue adapter, 3/8 & 1/4 in. adapters & blow molded storage case.
- Clockwise and counter-clockwise operation.
- Digital readout is rotatable for ease of use.
- · Buzzer and LED torgue indication.
- 30-150 ft./lbs. range, accurate +/-2%.
- Measuring units: kg/cm, kg/m, ft/lb, in/lb, Nm.
- · Automatic sleep mode after 3 minutes of non- activity.

WARNING!

READ. UNDERSTAND AND FOLLOW ALL **INSTRUCTIONS AND WARNINGS BEFORE OPERATING THIS TOOL. FAILURE TO DO** SO MAY RESULT IN PERSONAL INJURY AND/OR PROPERTY DAMAGE AND WILL **VOID WARRANTY.**

Model #:
Accuracy:
Torque Range:30 -150 ft/lb(40 ~ 200
Resolution:0
Pre-Settings:10
LED Type:
Unit:kg/cm, kg/m, ft/lb, in/lb
Ratchet Size:
Battery Type:DC 3V, CF
Operating Temp:10°C ~
Storage Temp:20°C ~

SPECIFICATIONS



M206 _____ +/-2% 00 Nm)).1 Nm 0 Sets . Red b. N/m 1/2 in. R2032

60°C 70°C

2.

SAFETY INFORMATION

- 1. Keep work area clean.
- 2. Keep children away. Children must never be allowed in the work area. Do not let them handle machines, tools, hoses or extension cords.
- 3. Store idle equipment. When not in use, tools must be stored in a dry location to inhibit rust.
- 4. Always wear approved eve protection when using tools. If raising dust, wear a suitable mask.
- 5. Work Safe. Do not wear loose clothing or iewelry that could become caught by moving parts. causing injury. Operate tool a safe distance from vourself and others in the work area. Keep proper footing and balance at all times. Do not reach over or across running machines, hoses, etc.
- 6. Do not operate any tool if under the influence of alcohol or drugs. Read warning labels on prescriptions to determine if your judgment or reflexes are impaired while taking drugs. If there is any doubt, do not operate any tool.
- 7. Use only those accessories that are designed for use with tools. For example, with impact wrenches do not use ordinary sockets. Use impact sockets for all air tools.
- 8. Check for damaged parts. Before using any tool, any part that appears damaged should be

PEAK HOLD/TRACK MODE SELECTION:

Press (T)

Peak Hold Mode

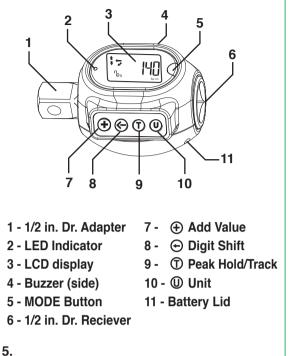
SAFETY INFORMATION CONT.


carefully checked to determine that it will operate properly and perform its intended function. Check for alignment and binding of moving parts; any broken parts or mounting fixtures: and any other condition that may affect proper operation. Any part that is damaged should be properly repaired or replaced by a qualified technician.

> **WARNING:** Cancer and Reproductive Harm – www.P65Warnings.ca.gov. ADVERTENCIA: Cáncer y Daños Reproductivo - www.P65Warnings.ca.gov.


WARNING: The warnings, cautions, and instructions discussed in this instruction manual cannot cover all possible conditions and situations that may occur. It must be understood by the operator that common sense and caution are factors which cannot be built into this product, but must be supplied by the operator. Read and understand all of the instructions provided in the instruction manual of this product, as well as, any other tool(s) used with this product.

CONTROLS & FUNCTIONS











n_{os} CHANGING DISPLAY DIRECTION Press and hold ① button for 2 seconds to toggle the direction of the display 0%

Track Mode

IRNING OFF ADAPTER

Press and hold Mode button for 2 seconds to turn off the adapter.

When no activity has been detected for 3 minutes, this unit will automatically enter sleep mode to save battery power.

LOW BATTERY INDICATOR

When battery voltage is under 2.6V a low battery icon will be shown on the display.

When battery voltage is under 2.4V a low battery icon will be blinking on the display. Battery replacement is necessary.

BATTERY REPLACEMENT

1. Use a precision Phillips head screwdriver to open the battery compartment.

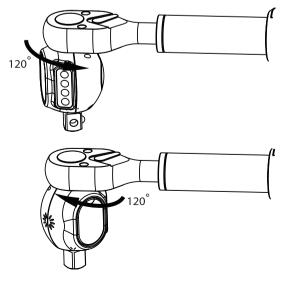


2. Replace the CR2032 battery

ATTENTION: Insert the battery with the "+" charge facing upward.

ADJUSTABLE VIEW

Rotatable mechanism allows 240° rotation for easily viewing information shown on the LCD display.



12.

LIMITED WARRANTY

PERFORMANCE TOOL® extends only the following warranties. and only to original retail purchasers. These warranties give specific legal rights. Except where prohibited by local law, the law of the State of Washington governs all warranties and all exclusions and limitations of warranties and remedies. There may be other rights which vary from state to state. PERFORMANCE TOOL® warrants the product to be free from defects in materials and workmanship under normal use and service. A defective product may be returned for a free replacement within 90 days from the date of purchase provided that product is returned to place of purchase immediately after discovery of defect. After 90 days and up to one year from date of purchase. PERFORMANCE TOOL® will replace at no charge any parts which our examination shall disclose to be defective and under warranty. These warranties shall be valid only when a sales receipt showing the date of purchase accompanies the defective product or defective part(s) being returned. For part(s) after 90 days, please remit vour request, postage prepaid to PERFORMANCE TOOL, P.O. Box 88259 Tukwila, WA 98138

These warranties exclude blades, bits, punches, dies, bulbs, fuses, hoses, and other consumables which must be replaced under normal use and service. These warranties shall not apply to any product or part which is used for a purpose for which it is not designed, or which has been repaired or altered in any way so as to affect adversely its performance or reliability, nor shall these warranties apply to any product or part which has been subject to misuse, neglect, accident or wear and tear incident to normal use and service.

PERFORMANCE TOOL® does not authorize any other person to make any warranty or to assume any liability in connection with its products.



11.

14