SureFit

Ultra Slim Surface Mount **LED** Downlight

Product Description

The SureFit Ultra Slim Surface Mount LED Downlight features a custom-designed, integrated driver for quick and easy installation into any standard 4/0 J-Box of 20in³ volume or greater. Simply mount the fixture directly to the J-Box using two screws. Detachable round steel trim and square die-cast aluminum trim offer a seamless finish in both round and square apertures to enhance the visual aesthetic of any living space. A polystyrene diffuser maximizes lumen output while creating uniform light distribution that reduces glare. Able to be used in residential and light commercial spaces including living rooms, bedrooms, home theaters, corridors, office, retail and more.

Construction

- Spun aluminum housing routes heat away from electrical components
- Custom designed, integrated driver allows for use in metallic and non-metallic 4" and 4/O J-Boxes
- Detachable round steel and square die cast aluminum trim

Optical System

 Polystyrene diffuser creates uniform light distribution that reduces glare while maximizing lumen output

Electrical

- Utilizes high performing LEDs with a greater than 90 CRI and an R9 greater than 50
- Dimmable to less than 10% with most standard TRIAC dimmers
- Operating temperature of 0° to 120°F (-18°C to 49°C)
- Input voltage of 120VAC
- •TM-21 Reported L70(6K) hours >36,000
- LM-79, LM-80 testing performed in accordance with IESNA standards
- Meets FCC Part 15, Subpart B, Class B standards for conducted and radiated emissions

Finish

- · White powder coat finish standard
- Optional trims available in Black, Nickel, Oil-Rubbed Bronze, and White
- Optional trims available in Round or Square

Installation

- Easy installation in any 4/O J-Box and 4" metallic and non-metallic junction box of 20 in³ volume or greater
- Fixture mounts directly to J-Boxes with two screws
- Removable trim allows for easy mounting while providing a seamless trim finish
- Three four-port poke-in connectors included
- For installations where power surge may be possible, NICOR recommends installing additional surge protection at the electrical distribution panel

Warranty

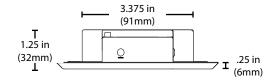
- · 5-year limited system warranty standard
- · Warranty does not cover product failure due to an overvoltage event (power surge)

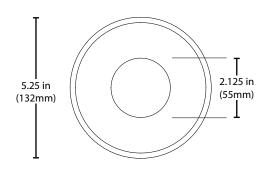
Project

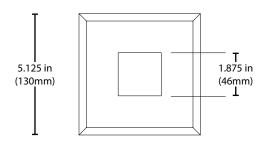
Catalog

Type

Date







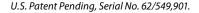








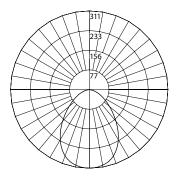




Photometric Data

DLF 2700K

Input Voltage (VAC)	120V
System Level Power (W)	9.7
Delivered Lumens* (Lm)	613
System Efficacy (Lm/W)	63.2
Correlated Color Temp (K)	2697
Color Rendering Index (CRI)	92 R9=56
Beam Angle	90°
Spacing Criteria	1.12



Intensity Summary (Candle Power)		
Angle	Mean CP	
0	311	
5	309	
15	295	
25	258	
35	199	
45	134	
55	83	
65	48	
75	23	
85	7	
90	0	

CCT Data Multiplier		
DLF-10-120-3K-WH	1.042	
DLF-10-120-4K-WH	1.083	
DLF-10-120-5K-WH	1.083	

Cone of Light Tabulation
Mounted height Footcandles Diameter (Feet) Beam Center (Feet)
4 19.4 4.5
6 8.6 6.7
8 4.9 9.0
10 3.1 11.2
12 2.2 13.5
14 1.5 16.5
16 1.2 17.8

Zonal Lumen Summary			
Lumens	% of Luminaire		
230	37.6%		
354	57.8%		
533	86.9%		
613	100%		
0	0%		
613	100%		
	230 354 533 613		

*With round white trim

Fixture tested per LM-79-08. Photometric data is of the performance of a representative fixture with round white trim. Results may vary in the field.

Performance Data			
Model Number	Lumens*	Watts	Lumens/Watt
DLF-10-120-2K-WH	613	9.7	63.2
DLF-10-120-3K-WH	639	9.7	65.9
DLF-10-120-4K-WH	664	9.7	68.5
DLF-10-120-5K-WH	664	9.7	68.5
*With round white trim			

Recommended Dimmers
Lutron Skylark SCL-153P
Lutron DIVA DVCL-153P
Lutron DIVA DVELV-300P
Lutron DIVA DVELV-303P
Lutron Skylark SELV-300P

Housing Compatibility*		
4/O Metallic	4' Non-Metallic (20in³ volume min)	
Any of depth ≥ 1.5"	Carlon B620 series	
	Arlington f417, f426	
	Other new construction boxes of ≥ 20 in ³ volume	
ti i		

Ith round white trim *Not a complete list. Check compatibility before installation.

Ordering Information Example: DLF-10-120V-3K-V				Example: DLF-10-120V-3K-WH
Series	Version	Voltage	CCT's	Trim Color
DLF	10 (Version 1)	120 (120V)	2K (2700 K)	WH (White)
			3K (3000 K)	
			4K (4000 K)	
			5K (5000 K)	

Specifications and dimensions subject to change without notice.

Accessories	Accessories sold separately
Round Nickel Trim	DLF-10-TRIM-RD-NK
Round Oil-Rubbed Bronze Trim	DLF-10-TRIM-RD-OB
Round Black Trim	DLF-10-TRIM-RD-BK
Round White Trim	DLF-10-TRIM-RD-WH
Square Nickel Trim	DLF-10-TRIM-SQ-NK
Square Oil-Rubbed Bronze Trim	DLF-10-TRIM-SQ-OB
Square Black Trim	DLF-10-TRIM-SQ-BK
Square White Trim	DLF-10-TRIM-SQ-WH

