

# Faucet Specifications

Color	SKU
Satin Gold Satin Dark Steel PVD Steel	527488 527487 527484
Satin Platinum	443254

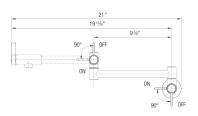
## **Product Features**

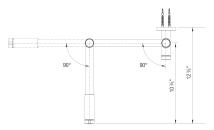
- Wall mount, cold water pot filler
- Articulated arm extends 20" and swivels 180°
- Two single lever handles with dual shut-off valves
- Solid brass construction
- 1.5 GPM (Gallons Per Minute) flow rate

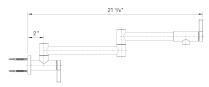
### Planning information

Requires threaded nipple with  $\frac{1}{2}$ " outer diameter (not included)

# CULINA II Pot Filler







### Warranty

BLANCO offers a limited lifetime warranty on all sinks and faucets, as well as a one-year warranty on all custom accessories.

### Code/Standards Compliance

BLANCO sinks and faucets are third-party tested and certified to standards and listed by applicable certification bodies. For more information on individual product listings, contact our office or listing organization.

View our how-to videos to learn more about installing and caring for BLANCO products: <a href="https://www.blanco.com/us-en/service/how-to-videos/how-to-videos-for-sinks/">https://www.blanco.com/us-en/service/how-to-videos/how-to-videos-for-sinks/</a>

Questions? Contact us today

BLANCO America, Inc. 110 Mount Holly By-Pass Lumberton, NJ 08048 Phone & Fax Phone: 888-668-6201 Fax: 609-668-6211

While BLANCO endeavors to provide accurate information, all dimensions are nominal, cannot be guaranteed, and are subject to change or cancellation. BLANCO assumes no responsibility for use of superseded or voided specifications.

CULINA II Pot Filler