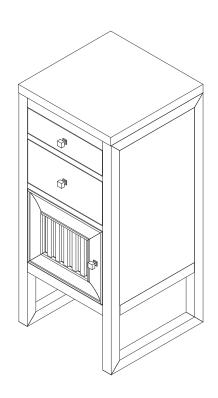
15" ATHENS CABINET WITH DRAWERS & DOOR - LEFT

E645-B15L-GW





Features and Materials

Solids: Yellow Poplar

Panels: MDF

Installation Type: Floor Standing

Vanity Top Included: NO, Optional 3cm Tops Available

Number of Doors: One Number of Drawers: Two

AssemblyType: Optional 3cm Top

Assembly Type: Optional Hutch attached with anti tipping bracket (hardware included) Door Panel: Reversible. One Side Finished in Glossy White, One Side Natural Cork

(Pattern: Patchwork)

Drawer Box Material and Construction: 12mm Plywood/English Dovetail Joinery

Hardware Material and Finish: Zinc Alloy in Polished Chrome

Full Extension, Soft Close Glides European Soft Close Hinges Aluminum Laminate Drawer Liners

Adjustable Levelers

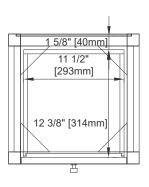
Dimension

Width: 15" Depth: 15" Height: 32-1/4"

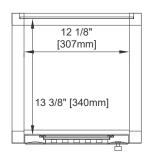
15" ATHENS CABINET WITH DRAWERS & DOOR - LEFT

JAMES MARTIN

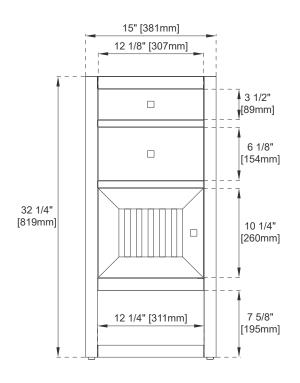
E645-B15L-GW



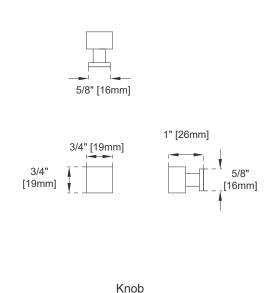
Top View



Top View 2



Front View

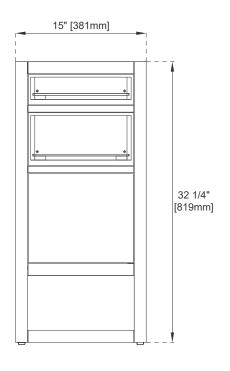


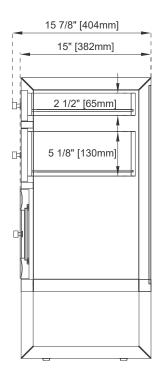
All dimensions are nominal Diagrams are of cabinet only–James Martin Optional Countertops are not shown

15" ATHENS CABINET WITH DRAWERS & DOOR - LEFT

E645-B15L-GW







Back View Side View