

Project Name:	
Location:	
Item #:	Qty:
Model:	

BEER TOWER DISPENSERS - SINGLE TOWER



ELECTRIC

115V / 60Hz / 1Ph (230V / 50-60Hz / 1Ph is available as an option) 6' (2m) NEMA 5-15P cord set included



3RD PARTY APPROVALS









Certified to ANSI NSF 7

Certified to ANSI UL 471 Zero Ozone Depletion Potential DOE 2017 Compliant

MAXX COLD WARRANTY (USA / CANADA) -

Contact Maxx Cold for warranty statement at TechnicalServices@TheLegacyCompanies.com or 877.368.2797 Maxx Cold X-Series Beer Tower Dispensers feature a sanitary stainless steel top and exterior for durability and easy cleaning. Forced air refrigeration system distributes cold air evenly to keep contents cooled. A standard 3-inch polished stainless steel draft tower dispenser is mounted to the top center counter and is cooled by continuous cold air circulation to maintain tap temperature that reduces foam when dispensing.

FEATURES AND CONSTRUCTION -

- Constructed of stainless steel exterior and white powdercoated interior
- Stainless steel interior floor plate
- 3" (77mm) diameter stainless steel insulated beer tower
- Locking door(s) with easy to grip recessed door handles
- Equipped with four (4) swivel casters (two with brakes)
- Solid state digital control system
- LED temperature display
- Equipped with integrated condensate evaporator therefore no drain line connection is needed
- Urethane foam insulated walls and doors
- Front-breathing refrigeration system

NET STORAGE CAPACITY (Cu Ft / L & Kegs) ———

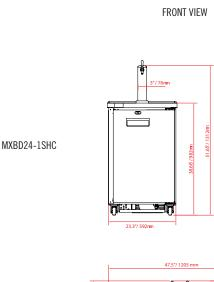
MXBD24-1SHC	. 7.2 Cu Ft (204 L) / 1 Keg
MXBD48-1SHC	. 10.5 Cu Ft (297 L) / 2 Kegs
MXBD60-1SHC	. 14.2 Cu Ft (402 L) / 2 Kegs

TEMPERATURE ————

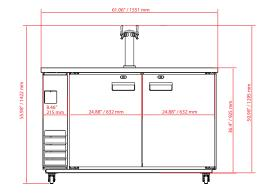
Solid-state controls and forced-air system deliver consistent, easily adjustable temperature performance

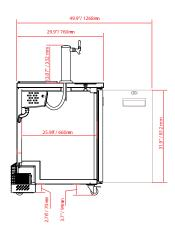


BEER TOWER DISPENSERS - SINGLE TOWER

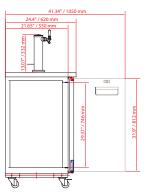


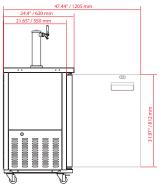
47.57/ 1205 mm





SIDE VIEW







MODEL	EXTERNAL Dimensions	NET Capacity	HOLDING Temperature Range	AMP Draw	SHIPPING WEIGHT	REFRIGERANT And Charge Size	DOORS / TOWERS / TAP FAUCETS	ELECTRICAL
MXBD24-1SHC	23.3" x 29.9" x 51.65" (592 x 760 x 1312 mm)	7.2 Cu Ft (204 L)	33°F to 41°F (1°C to 5°C)	2.2A	161 lbs (73 kg)	R-600a 2.82 oz (80 g)	1/1/1	115V / 60Hz / 1Ph
MXBD48-1SHC	47.5" x 24.4" x 55.98" (1205 x 620 x 1422 mm)	10.5 Cu Ft (297 L)	33°F to 41°F (1°C to 5°C)	3.0A	264 lbs (120 kg)	R-290a 3.88 oz (110 g)	2/1/2	115V / 60Hz / 1Ph
MXBD60-1SHC	61.06" x 24.4" x 55.98" (1247 x 620 x 1422 mm)	14.2 Cu Ft (402 L)	33°F to 41°F (1°C to 5°C)	3.0A	302 lbs (137 kg)	R-290a 3.88 oz (110 g)	2/1/2	115V / 60Hz / 1Ph

INSTALLATION -

MXBD48-1SHC

MXBD60-1SHC

- Shorter caster options are available to lower the overall height of the unit to satisfy ADA or other low profile requirements
- It is suggested that your beer distributor hook up this appliance initially for proper dispensing, and explaining needed sanitation/cleaning procedures
- Operation requires CO2 tank and regulator (not included)