


Assembling Instruction SKU: ABMC4228BT

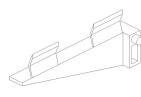


Products List:





Tempered Glass Shelves(4pcs)



Shelves supports(8pcs)



Top Plate (assemble on the cabinet by Supplier)(4pcs)



Bottom Plates(1pcs)

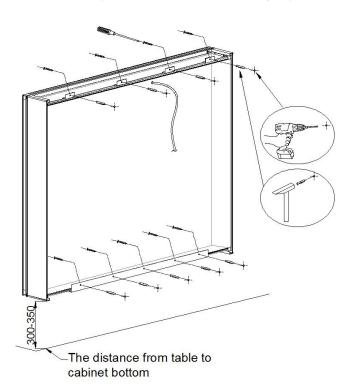


Screws/Thread Plugs(9pcs each)

Assembling Cabinet (See Images 1)

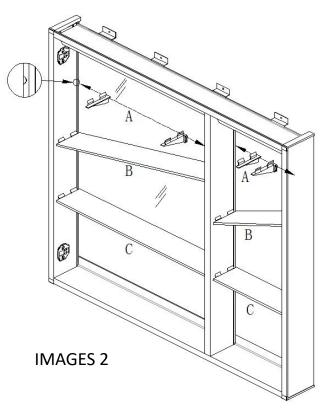
- 1. Fixing Bottom plate on the wall, make sure it is horizontal.
- 2. Put the cabinet on the bottom plate, and the bottom plate will lock the cabinet and support the cabinet
- 3. Then fixing the top plate, please note it must be horizontal.





Assembling Glass shelves (See Images 2)

- 1. Please fixing according A-B-C
- 2. Please note left-right shelf supports should be accordance
- 3. Glass shelf should be slope in the cabinet when fixing the supports. Then please press the glass make sure it firm



Assemble & Disassemble & Adjust Hinge

The cabinet use clip hinge, assemble and disassemble is opposite. (See Images 3)

