

Model:

WS SB FOR SAVANT ITP-E5500 5.5" SCREEN

Family: **WALL-SMART**

DWG NO. 10-04-434-SPC

PRODUCT SPEC.

REVISION DATE 10/NOV /2017



Make Your Wall Smart

"WS SB FOR SAVANT ITP-E5500 5.5" SCREEN" - Product description:

Model No.: 10-01-434

The "WS SB FOR SAVANT ITP-E5500 5.5" SCREEN" is an adapter for in-wall flush installation of a ITP-E5500 touchscreen in solid board walls.

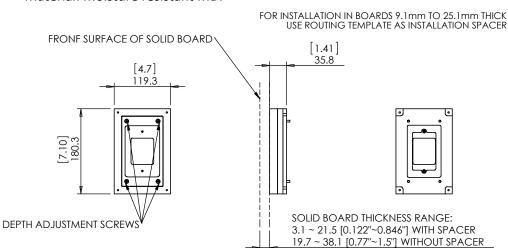
The "WS SB FOR SAVANT ITP-E5500 5.5" SCREEN" firmly mounts the touch screen while allowing easy access, insertion and removal.

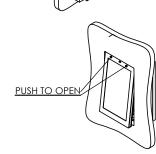
Key features and benefits:

- Flush with the wall.
- Allows easy insertion and removal of the touch screen by manual push and magnet detachment.
- Designed to be installed in 3.1 ~ 38.1mm (0.122" ~ 1.5") thick solid boards.
- Installation adapter contains depth adjustment mechanism.
- Installation kit contain:
 - X1 routing template (item #1)
 - X1 installation adapter (item #2)
 - X4 ST3x40 screws (item #3)
 - X2 M3x12 screws (item #4)
 - X1 touch screen adapter (item #5)
 - X2 M3 nuts (item #6)
- Designed for ITP-E8000 touch screen (by Savant) (Touch screen not included).

Key properties:

- Dimensions (W/H/D): 119.3mm (4.7")/ 180.3mm (7.1")/ 35.8mm (1.41")
- Power Supply: None (manual adapter).
- Weight: 0.42Kg, 0.924lbs.
- Material: Moisture resistant MDF





by Wall-Smart Ltd.

LINI ESS OTHERWISE SPECIFIED: DIMENSIONS ARE IN MILLIMETERS INFORMATION CONTAINED HEREIN IS PROPRIETARY AND MAY NOT BE USED, REPRODUCED OR COPIED WITHOUT WRITTEN CONSENT OF WALL-SMART.

ROUTING TEMPLATE



Model:

Model No.: 10-01-434

WS SB FOR SAVANT ITP-E5500 5.5" SCREEN

Family: WALL-SMART

DWG NO. 10-04-434-SPC

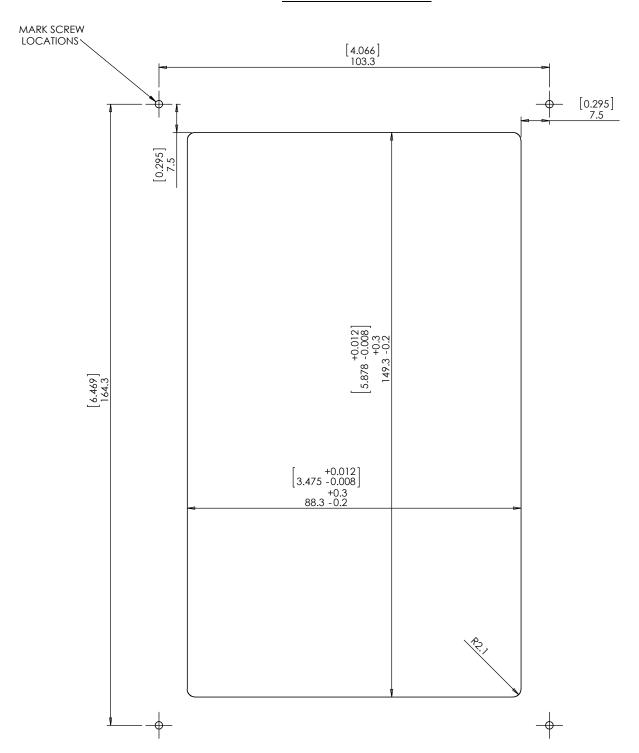
PRODUCT SPEC.

REVISION A

DATE 10/NOV./2017



ROUTING TEMPLATE



Download template DXF file:

http://www.wall-smart.com/uploads/2/4/1/6/24165207/10-04-434-template.dxf