



INSTRUCTION MANUAL

Hanging Chaise Lounge Chair with LED Light



As shoppers, we're always trying to find the perfect balance between quality & value. At BCP, we believe we've achieved that. Our diverse catalog of everyday essentials is tailored especially to our customers & guaranteed to hit that sweet spot of high quality & low price.

Always.

(!) NOTICE

Please retain these instructions for future reference.

- Do not stand on or use any part of this product as a step ladder.
- · Firmly secure all bolts, screws and knobs before use.
- Reconfirm that all bolts, screws, and knobs are secure every 90 days.
- Do not use or store this item in the proximity of open flame or flammable/combustible chemicals.
- This product contains rechargeable batteries.
- Do not attempt to charge non-rechargeable batteries.
- Remove the batteries from this product if it will not be in use for an extended period of time.
- If any parts are missing, broken, damaged, or worn, stop using this product until repairs are made and/or factory replacement parts are installed.
- Do not use this item in a way inconsistent with the manufacturer's instructions as this could void the product warranty.
- This product is intended for residential use only.

MARNING

To prevent potential injury, please do not enter from the front of the seat; enter from the side.









TOOLS REQUIRED

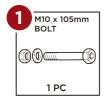


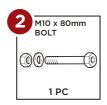


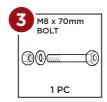


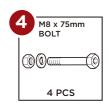


HARDWARE

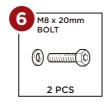








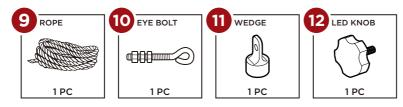




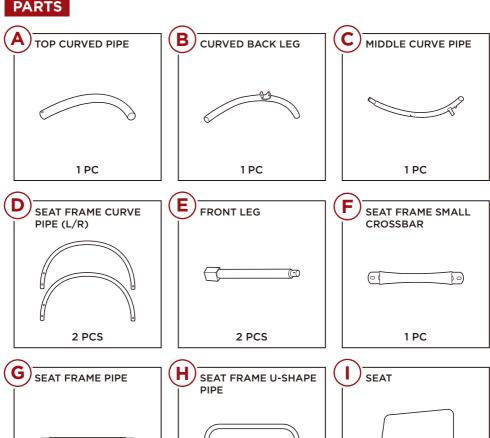


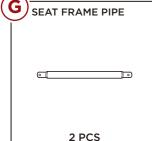


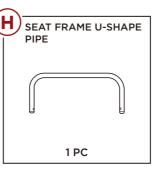
HARDWARE

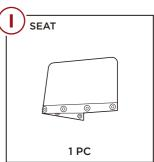


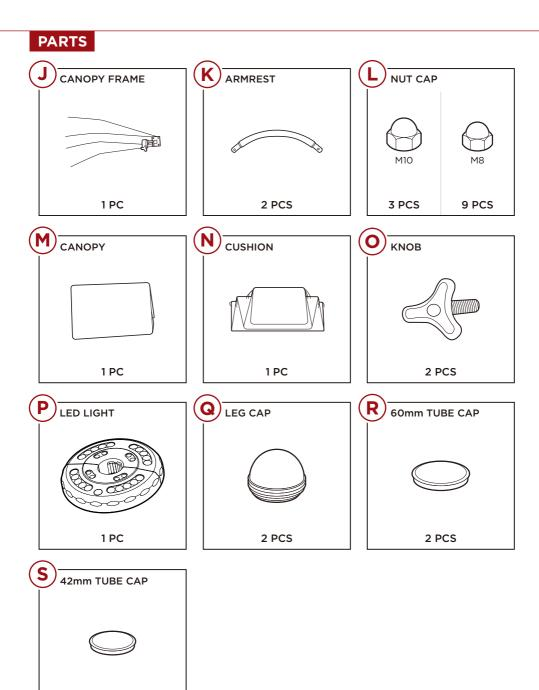
PARTS



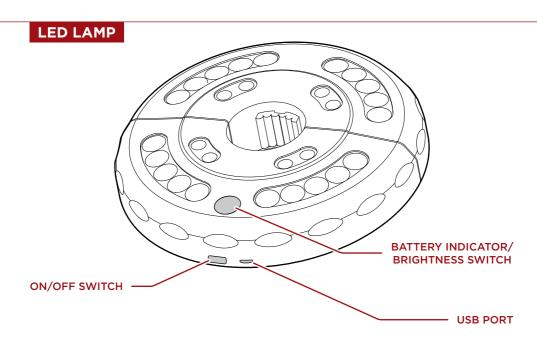








2 PCS



SPECIFICATIONS

Light Type	LED
USB Type	Micro
Battery Type	AA (x4)
Brightness	200 Lumens
Charging Time	4 hours
Charge Duration	2-6 hours

OPERATING INSTRUCTIONS

- This product contains 28 LED bulbs controlled by a toggle button. Press the button (#) of times for the following settings:
 - 1. 8 LIGHTBULBS (LOW)
 - 2. 20 LIGHTBULBS (MEDIUM)
 - 3. 28 LIGHTBULBS (HIGH)
 - **4.** OFF
- · Select the lighting function from the previous step, then press the switch to active the lights.
- To recharge this product, remove it from the swing chair and plug the included USB charger into a
 portable charger, computer, or wall outlet. Allow 4 hours to charge. Provides 2-6 hours of use,
 depending on the chosen light setting.

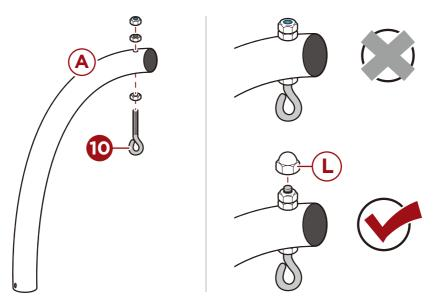
NOTE: Remove the batteries from this product if it will not be in use for an extended period of time.

NOTE: Do not attempt to recharge, non-rechargeable batteries in the lamp, this may result in damage.

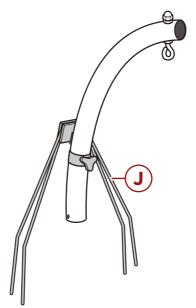
1

Use a wrench to attach the **part 10 eye bolt set** to the **part A top curved bar**. Before proceeding, it is critical that the lock nut is fully engaged onto the eye bolt; turn the bolt past the **blue mark** inside the nut to secure.

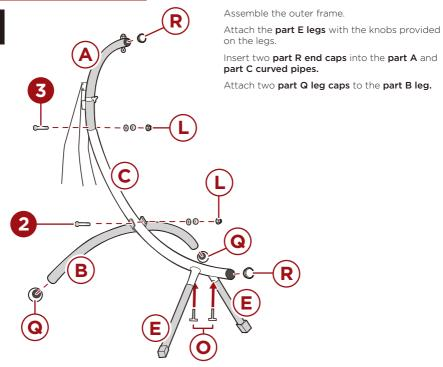
Use the part L nut caps to cover any exposed hardware.



Attach the part J canopy frame to the part A top curved bar with the attached knob.

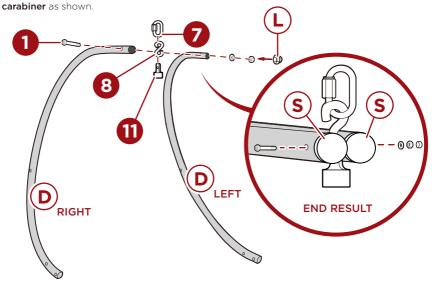


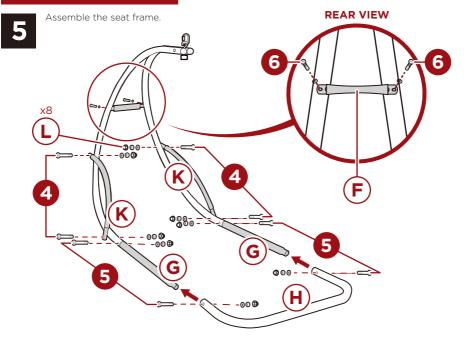
3



Place the part 11 wedge between two part D seat frames and secure with the part 1 bolt set.

Cover the exposed nut with one part L nut cover and insert two part S end caps into the part D frame pipes. Loop the part 8 S-hook into the opening of the wedge then attach the part 7

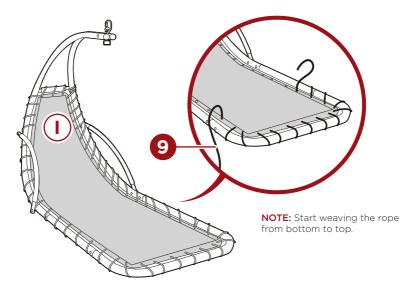




Lay the **part I seat** inside the seat frame.

Using the **part 9 rope**, tie a firm knot joining the frame and seat together. Continue weaving the rope in and out until the entire seat is attached, making sure the rope is pulled tight and snug.

Tie several firm knots to secure the seat.

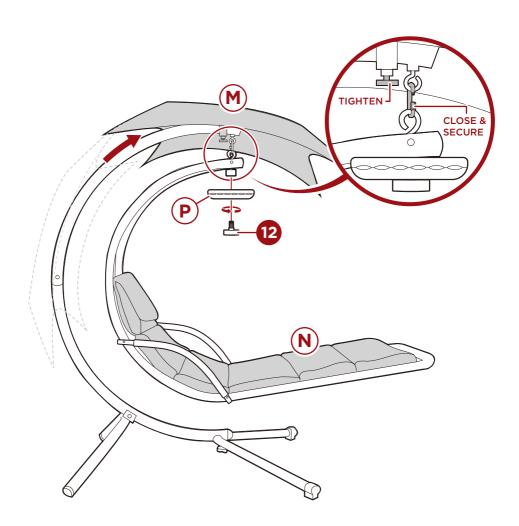




Secure the part M canopy onto the part J canopy frame.

Use the carabiner to hang the seat frame from the outer frame.

Place the **part P LED light** under the opening in the wedge, then secure with the **part 12 LED knob.** Tie the **part N cushion** to the seat frame.



Earn points while you shop. Join today!

bestchoice products reward\$

Join | Earn | Redeem

Give your friends 15% off their first order! For each successful referral you'll receive 100 points.

bestchoiceproducts.com



Question about your product? We're here to help. Visit us at:

help.bestchoiceproducts.com













Returns & Refunds

PRODUCT WARRANTY INFORMATION

All items can be returned for any reason within 60 days of the receipt and will receive a full refund as long as the item is returned in its original product packaging and all accessories from its original shipment are included. All returned items will receive a full refund back to the original payment method. All returned items will not be charged a re-stocking fee.

All returned items require an RA (Return Authorization) number, which can only be provided by a Best Choice Products Customer Service Representative when the return request is submitted. Items received without an RA may not be accepted or may increase your return processing time. Once an item has been received by Best Choice Products, refunds or replacements will be processed within 5 business days.

All returns must be shipped back to the Best Choice Products Return Center at the customer's expense. If the reason for return is a result of an error by Best Choice Products then Best Choice Products will provide a pre-paid shipping label via email. Boxes for return shipping will not be provided by Best Choice Products, and is the customer's responsibility to either use the original shipping boxes or purchase new boxes.

Pictures may be required for some returns to ensure an item is not damaged prior to its return. Items returned are not considered undamaged until they are received by Best Choice Products and verified as such. All damages to items are the customer's responsibility until the item has been received by and acknowledge by Best Choice Products as undamaged.

△WARNING

Manufacturer and seller expressly disclaim any and all liability for personal injury, property damage or loss, whether direct, indirect, or incidental, resulting from the incorrect attachment, improper use, inadequate maintenance, unapproved modification, or neglect of this product.