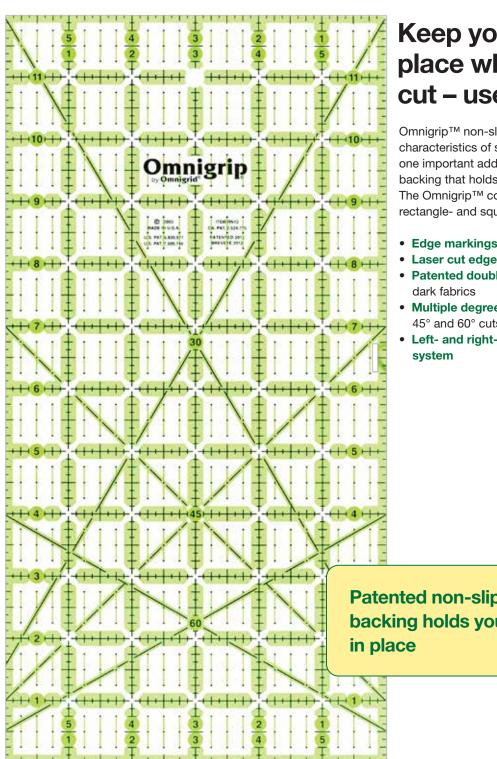
Omnigrid[®] Tips & Techniques

Ruler Basics



Keep your ruler in place while you cut – use Omnigrip™

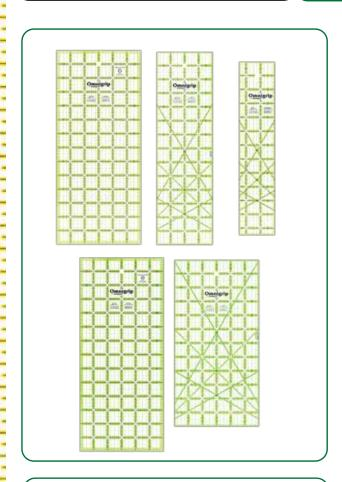
Omnigrip™ non-slip rulers offer all the essential characteristics of standard Omnigrid® rulers with one important added feature: the patented non-slip backing that holds your ruler in place while you cut. The Omnigrip™ collection includes favorite rectangle- and square-shaped rulers.

- Edge markings for accurate measuring
- · Laser cut edges for smooth cutting
- Patented double sight-lines show on light and
- Multiple degree angle lines for easy pivot of 30°, 45° and 60° cuts
- · Left- and right-hand numbering and angle

Patented non-slip backing holds your ruler

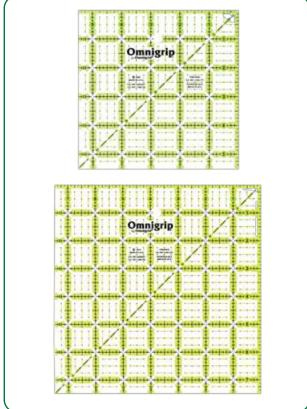
Omnigrid® Tips & Techniques

Ruler Basics



Omnigrip™ Rectangle Rulers

Rectangle rulers are used for cutting strips and trimming fabric edges. The OmnigripTM 6" x 24" ruler is a best-selling ruler that's ideal for beginning and advanced quilters alike. Some OmnigripTM rectangle rulers include an additional ½" seam allowance. The smaller rectangle rulers are easy to manipulate for shorter strips and secondary cutting.



Omnigrip™ Square Rulers

Square rulers are used for secondary cutting of strips, and to square up finished quilt blocks. You'll find OmnigripTM rulers ranging from 3-1/2" square to 20-1/2" square.