Slim Profile APT-USB Series

Tamper-Resistant Single Receptacle Angle Power Strip



About The Product

- Slim profile: 1-1/2"
- 20-amp tamper-resistant single receptacles
- One USB-A/C device per fixture
- · Available in standard fixtures only
- · Sized to fit standard cabinet widths
- Simple to install fully assembled fixture with wood screws and wall anchors (included)
- · Designer finishes to blend with any décor
- UL listed

Ordering information

120-volt single receptacles, USB A/C device, available in standard fixture options

Part Number	Length	Number of USB-A/C Devices	Number of Single Receptacles
APTULocation18-2ColorFinish	18" (457 mm)	1	1
APTULocation24-4ColorFinish	24" (610 mm)	1	3
APTULocation30-5ColorFinish	30" (762 mm)	1	4
APTULocation36-6ColorFinish	36" (914 mm)	1	5
APTULocation42-6ColorFinish	42" (1067 mm)	1	5
APTULocation48-6ColorFinish	48" (1219 mm)	1	5
APTULocation60-8ColorFinish	60" (1524 mm)	1	7
APTULocation72-9ColorFinish	72" (1829 mm)	1	8

Blue indicates dealer choice: Location (L) or (R) indicates device side placement Color indicates receptacle color and Finish indicates fixture finish color.

NOTE: The USB-A/C device can be located on the Left Side (L) or Right Side (R) of the fixture.

Wire entry is always opposite of USB-A/C device placement.

Applications

Under cabinet

Offices and computer labs

Shops and garages

For additional application help and suggestions, call Design Services at 866-848-9094

Technical Information

Input Voltage	120-volt AC	
Rating	cULus Listed	
Amps	20-amp	
Mounting	Wood screws and wall anchors (included)	
Wiring	12-gauge Romex for receptacles	
Environment	Dry locations	
Construction Material	Powder-coated aluminum	
Warranty	5 years	

USB-A/C Specifications

Supports regular charging (5V) and fast charging (9V and 12V). Single port supports 18W when used individually. When both ports are used at the same time, up to 15W are supported.

Available Finish Options with Coordinating Receptacle Color





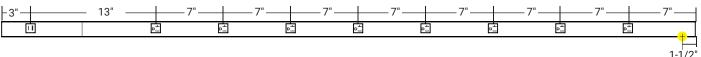




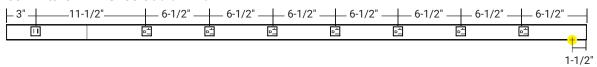
Slim Profile APT-USB Series Angle Power Strip Receptacle Placement (under cabinet installed view)

APT-USB with USB A/C device located on LEFT side of fixture

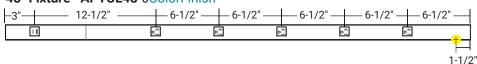
72" Fixture—APTUL72-9ColorFinish



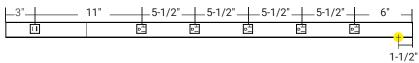
60" Fixture-APTUL60-8ColorFinish



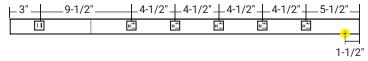
48" Fixture—APTUL48-6ColorFinish



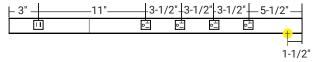
42" Fixture—APTUL42-6ColorFinish



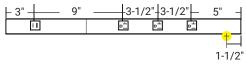
36" Fixture-APTUL36-6ColorFinish



30" Fixture-APTUL30-5ColorFinish



24" Fixture—APTUL24-4ColorFinish



18" Fixture



LEGEND

= 20-amp receptacle available in Black (B), Grey (G), or White (W)

= USB-A/C device available in Black (B), Grey (G), or White (W)

= Knockout (all knockouts are located on the back side of fixture and are 1-1/2" from the end)

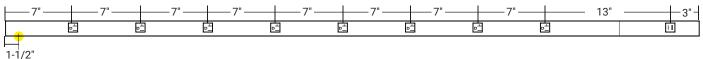
= Divider plate: 8" from left side, low voltage

Slim Profile APT-USB Series Angle Power Strip

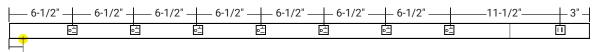
Receptacle Placement (under cabinet installed view)

APT-USB with USB A/C device located on RIGHT side of fixture

72" Fixture—APTUR72-9ColorFinish

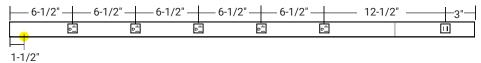


60" Fixture-APTUR60-8ColorFinish

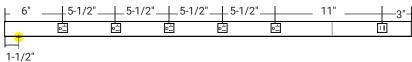


1-1/2"

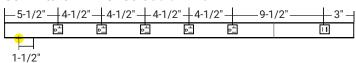
48" Fixture—APTUR48-6ColorFinish



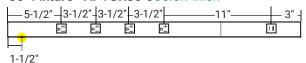
42" Fixture—APTUR42-6ColorFinish



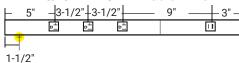
36" Fixture-APTUR36-6ColorFinish



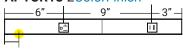
30" Fixture-APTUR30-5ColorFinish



24" Fixture-APTUR24-4ColorFinish



18" Fixture APTUR18-2ColorFinish



1-1/2"

LEGEND

= 20-amp receptacle available in Black (B), Grey (G), or White (W)

= USB-A/C device available in Black (B), Grey (G), or White (W)

> = Knockout (all knockouts are located on the back side of fixture and are 1-1/2" from the end)

= Divider plate: 8" from right side, low voltage