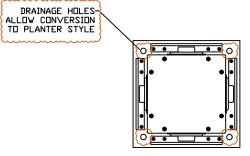
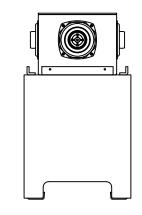
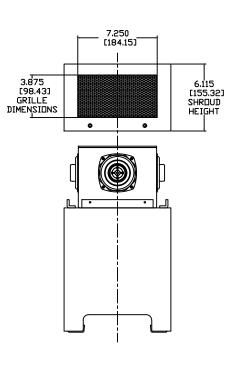
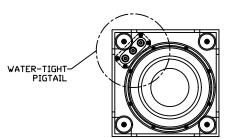
ECN	REV.
	Α
	В
	С
	D
	E
18031	F
	G
20005	Н
24001	Ι









•

9.750 [247.65]

9.750 [247.65]

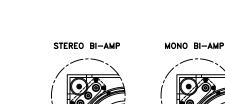


FULL RANGE





"THIRD ANGLE" PROJECTION











17.475 17.375 [443.87] [441.33] TDTAL CABINET HEIGHT HEIGHT

## NOTES:

- 1: MATERIAL 5052 ALUMINUM UNLESS OTHERWISE SPECIFIED
- 2: FINISH TBD
- 3: MARINE GRADE
- 4: OMNI SHROUD INTERCHANGEABLE WITH PLANTER VERSION

REVISIONS				
DESCRIPTION	DATE	APPROVED		
RELEASE FOR PRODUCTION	08-08-16			
GRILLE REDESIGN, ADDED FLANGE FOR GRILLE	09-22-16			
MID-HIGH HOUSING REDESIGN, STRAIGHT SIDES	11-09-16			
ADDED RUBBER FEET AND NEW HUBBLE CUTOUT				
HOUSING THICKNESS REDUCED TO 0.250"				
REM⊡∨ED RUBBER FEET AND ADDED X-PLATE	04-26-17			
REM⊡∨ED X-PLATE AND ADDED RUBBER FEET	06-12-17			
DESIGN CHANGE, CHANGED T⊡ 32AT DRIVERS	05-01-18			
GRILLE CHANGED TO BACKPLATE FLANGE STYLE	06-12-18			
MID/HIGH HOUSING AND SHROUD REDESIGN	02-19-20			
RE-ASSIGNED DRAWING NUMBERS				
ADDED GLAND ADAPTOR PLATE, DRAINAGE HOLES	03-26-24			
	DESCRIPTION RELEASE FOR PRODUCTION GRILLE REDESIGN, ADDED FLANGE FOR GRILLE MID-HIGH HOUSING REDESIGN, STRAIGHT SIDES ADDED RUBBER FEET AND NEW HUBBLE CUTOUT HOUSING THICKNESS REDUCED TO 0.250" REMOVED RUBBER FEET AND ADDED X-PLATE REMOVED X-PLATE AND ADDED RUBBER FEET DESIGN CHANGE, CHANGED TO 32AT DRIVERS GRILLE CHANGED TO BACKPLATE FLANGE STYLE MID/HIGH HOUSING AND SHROUD REDESIGN RE-ASSIGNED DRAWING NUMBERS	DESCRIPTIONDATERELEASE FOR PRODUCTION08-08-16GRILLE REDESIGN, ADDED FLANGE FOR GRILLE09-22-16MID-HIGH HOUSING REDESIGN, STRAIGHT SIDES11-09-16ADDED RUBBER FEET AND NEW HUBBLE CUTOUTHOUSING THICKNESS REDUCED TO 0.250"REMOVED RUBBER FEET AND ADDED X-PLATE04-26-17REMOVED X-PLATE AND ADDED RUBBER FEET06-12-17DESIGN CHANGE, CHANGED TO 32AT DRIVERS05-01-18GRILLE CHANGED TO BACKPLATE FLANGE STYLE06-12-18MID/HIGH HOUSING AND SHROUD REDESIGN02-19-20RE-ASSIGNED DRAWING NUMBERS02-19-20		

PROPRIETARY INFORMATION THE DESIGNS, INFORMATION, AND DATA CONTAINED HEREIN ARE	JAMES LOUDSPEA	KER	
PROPRIETARY AND ARE SUBMITTED			
IN CONFIDENCE, AND SHALL NOT BE	EXTERNAL DIMENSIONS		
DISCLOSED, USED OR DUPLICATED	P/N: DMNI89		
IN WHOLE OR IN PART, FOR ANY	DWR #: 160808-R101		
PURPOSES WHATSOEVER, WITHOUT	REVISED BY: G. TAYLOR		
THE PRIOR WRITTEN PERMISSION OF JAMES LOUDSPEAKER LLC. 2185	DRAWN BY: R. MIRANDA		
JAMES LOUDSPEAKER LLC, 2185 PARK PL, MINDEN, NV 89423. THIS	DATE: 08-08-16		
LEGEND SHALL BE MARKED ON ANY	APPROVED:		
REPRODUCTIONS HEREOF IN WHOLE	DRAFTING APPROVED		
OR IN PART. RECEIPT OF THIS	SCALE:		
DOCUMENT SHALL BE DEEMED TO BE AN ACCEPTANCE OF THE	TDLERANCES: ANG: $\pm = .5^{\circ}$ DECIMALS: .XX $\pm = .01$ .XXX	FRACT. ± = 1/32 ± = .005	
CONDITIONS SPECIFIED HEREIN.	REVISION: I	SHEET 1 DF 1	