# **Product Description**

The WPC LED Linear Wrap is an economical, energy-efficient lighting alternative to traditional fluorescent wrap fxtures. The WPC's modern design features a curved, milky-white lens that offers a more polished aesthetic while eliminating hotspots. This versatile fixture is easy to surface mount on both ceilings and walls, making it ideal for general ambient lighting in retail, warehouse, residential utility, and light commercial or industrial applications.

#### Construction

- Durable steel construction with powder coat finish
- Smooth formed sides for safe handling

### Optical System

- Precision engineered polystyrene diffuser
- No visible diodes, hot-spots, or shadows providing high uniformity, and reduced glare
  80CRI

#### Electrical

- Long-life LED system coupled with electrical driver to deliver optimal performance with up to 111
  lumens per watt
- High efficiency, non-dimmable driver
- Operating temperature rating of 0°F to 100°F (-18°C to 38°C)
- Input voltage of 120-277VAC
- Meets FCC Part 15B Class B requirements
- Reported L70 hours >50,000

### Mounting and installation

- Quick and easy single person installation
- Features an integral driver for ease of wiring
- Suction cup included for easy, safe lens removal

#### Finish

#### White powder coat finish

- Warranty
- 5-year limited system warranty standard
- Warranty does not cover product failure due to an overvoltage event (power surge.) For
- installations where power surge may be possible, NICOR recommends installing additional surge protection at the electrical distribution panel

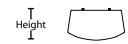


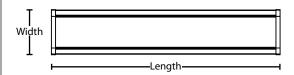
Catalog

Туре

Date







#### Dimensions

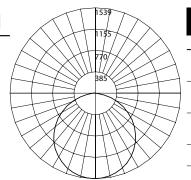
Model	Length	Width	Height
WPC12UNV (2 Foot)	24.2 in	5.3 in	2.1 in
WPC14UNV (4 Foot)	47.2 in	5.3 in	2.1 in





# WPC14UNV408WH

Input Voltage (VAC)	120-277
System Level Power (W)	38.9
Delivered Lumens (Lm)	4260
System Efficacy (Lm/W)	109.5
Correlated Color Temp (K)	3939
Color Rendering Index (CRI)	81
Power Factor	>0.9
THD	<20%
Beam Angle (0)	101.2
Beam Angle (90)	113.4
Spacing Criteria (0)	1.28
Spacing Criteria (90)	1.22



Intensity Summary (Candle Power)

Angle

Summary	Cone	e of Light Tabulation	n
Power) Mean CP	Mounted height (Feet)	Footcandles Beam Center	Diameter (Feet)
1654	4	95.9	9.7
1622	6	42.2	14.6
1575	8	23.3	19.5
1515	10	14.5	24.3
1441	12	9.7	29.2
1357	14	6.8	34.1
1266	16	4.9	39.0

Zonal Lumen Summary				
Zone	Lumens	% of Luminaire		
0-30	1176	27.6%		
0-40	1909	44.8%		
0-60	3313	77.8%		
0-90	4216	99%		
90-180	44	1%		
0-180	4260	100%		

## **CCT Data Multiplier**

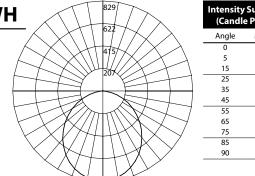
WPC14UNV358WH 0.977 WPC14UNV508WH 1.022

Angle

Fixture tested per LM-79-08. Photometric data is of the performance of a representative fixture. Results may vary in the field.

# WPC12UNV408WH

Input Voltage (VAC)	120-277
System Level Power (W)	19.9
Delivered Lumens (Lm)	2192
System Efficacy (Lm/W)	110.2
Correlated Color Temp (K)	3954
Color Rendering Index (CRI)	82
Power Factor	>0.9
THD	<20%
Beam Angle (0)	99.9
Beam Angle (90)	105.1
Spacing Criteria (0)	1.20
Spacing Criteria (90)	1.18



ummary	Cone of Light Tabulation			
Power) Mean CP	Mounted height (Feet)	Footcandles Beam Center	Diamete (Feet)	
829	4	80.1	2.8	
818	6	51.2	9.5	
779	8	22.3	14.3	
709	10	12.2	19.0	
612	12	7.5	23.8	
500	14	4.9	28.6	
379	16	3.4	33.3	
257			55.5	

Zonal Lumen Summary				
Zone	Lumens	% of Luminaire		
0-30	622	28.4%		
0-40	1001	45.6%		
0-60	1710	78%		
0-90	2162	98.6%		
90-180	30	1.4%		
0-180	2192	100%		

ССТ	Data	Multip	ier

WPC12UNV358WH 0.999 WPC12UNV508WH 1.002

Fixture tested per LM-79-08. Photometric data is of the performance of a representative fixture. Results may vary in the field.

Performance Data				
Model Number	Lumens	Watts	Lumens/Watt	
WPC12UNV358WH	2189	19.9	110.0	
WPC12UNV408WH	2192	19.9	110.2	
WPC12UNV508WH	2196	19.9	110.4	
WPC14UNV358WH	4162	38.9	107.0	
WPC14UNV408WH	4260	38.9	109.5	
WPC14UNV508WH	4354	38.9	111.9	

NICOR, Inc. 2200 Midtown Place NE, Albuquerque, NM 87107 P: 800.821.6283 F: 800.892.8393 www.nicorlighting.com February 13, 2023 2:07 PM



Ordering Information Example: WPC12UNV358WH					
Series	Version	Size	Voltage	сст	Color
WPC	1	<b>2</b> (2 Foot)	<b>UNV</b> (120-277V)	<b>358</b> (3500 K)	<b>WH</b> (White)
		<b>4</b> (4 Foot)		<b>408</b> (4000 K)	
				<b>508</b> (5000 K)	

Specifications and dimensions subject to change without notice.

This device complies with part 15 of the FCC Rules. Operation is subject to the following two conditions: (1) This device may not cause harmful interference, and (2) this device must accept any interference received, including interference that may cause undesired operation. NOTE: This equipment has been tested and found to comply with the limits for a Class B digital device, pursuant to part 15 of the FCC Rules. These limits are designed to provide reasonable protection against harmful

interference in a residential installation. This equipment generates, uses and can radiate radio frequency energy and, if not installed and used in accordance with the instructions, may cause harmful interference to radio communications. However, there is no guarantee that interference will not occur in a particular installation. If this equipment does cause harmful interference to radio or television reception, which can be determined by turning the equipment off and on, the user is encouraged to try to correct the interference by one or more of the following measures: —Reorient or relocate the receiving antenna.

—Increase the separation between the equipment and receiver.

--Connect the equipment into an outlet on a circuit different from that to which the receiver is connected. --Consult the dealer or an experienced radio/TV technician for help

