

# INSTRUCTION MANUAL

Picnic Table with Boxes and Umbrella

Ver. 3 SKY5313

#### (!) NOTICE

Please retain these instructions for future reference.

- · Please do not exceed the weight limitations of this item.
- Do not stand on or use any part of this item as a step ladder.
- Firmly secure all bolts, screws and knobs before use.
- Reconfirm that all bolts, screws, and knobs are secure every 90 days.
- Fasten screws loosely during initial assembly. Do not firmly tighten the screws until the item is completely assembled.
- Do not use or store this item in the proximity of open flame or flammable/combustible chemicals.
- Be aware that some parts are heavy and have sharp edges.
- If any parts are missing, broken, damaged, or worn, stop using this product until repairs are made and/or factory replacement parts are installed.
- Do not use this item in a way inconsistent with the manufacturer's instructions as this could void the product warranty.

AGE RANGE: 3 to 7 years old

#### **TOOLS REQUIRED**





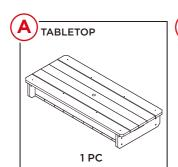
#### **HARDWARE**

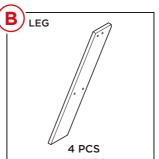


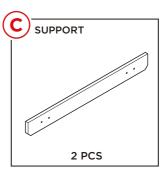


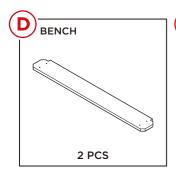


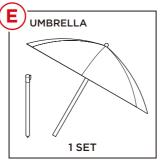
## PARTS







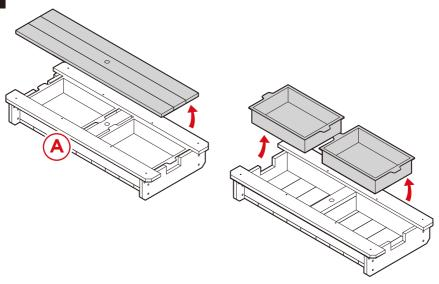




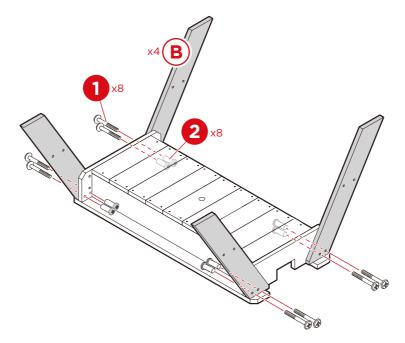
#### PRODUCT ASSEMBLY

1

Remove the wood panel and two plastic boxes from the part A tabletop.



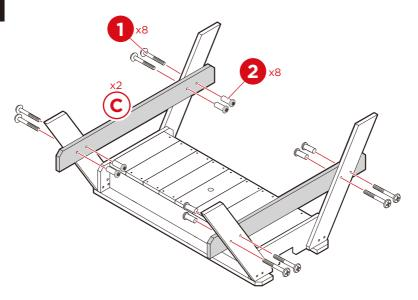
Flip the tabletop over. Attach four part B legs with eight part 1 bolts and eight part 2 sleeve nuts.



#### PRODUCT ASSEMBLY

3

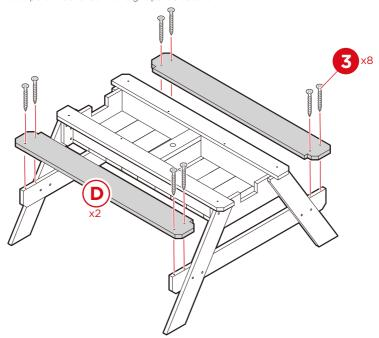
Attach two part C supports with eight part 1 bolts and eight part 2 sleeve nuts.



4

Flip the table onto its legs.

Attach two part D benches with eight part 3 screws.

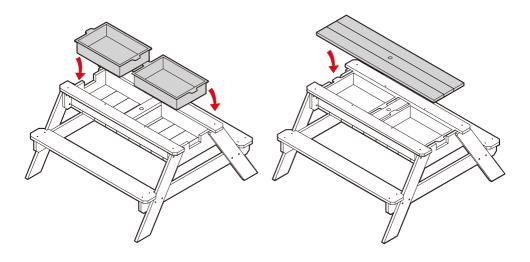


#### PRODUCT ASSEMBLY



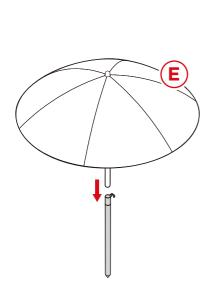
Place the two plastic boxes and wood panel.

Boxes can be used for storage or filled with sand or water.



6

Assemble the part E umbrella, then slide it into the designated hole in the table.





Earn points while you shop. Join today!

# bestchoiceproducts reward\$

Join | Earn | Redeem

Give your friends 15% off their first order! For each successful referral you'll receive 100 points.

bestchoiceproducts.com



Question about your product? We're here to help. Visit us at:

#### help.bestchoiceproducts.com











Chat Support

Orders FA

Product Assembly R

Returns & Refunds

#### PRODUCT WARRANTY INFORMATION

All items can be returned for any reason within 60 days of the receipt and will receive a full refund as long as the item is returned in its original product packaging and all accessories from its original shipment are included. All returned items will receive a full refund back to the original payment method. All returned items will not be charged a re-stocking fee.

All returned items require an RA (Return Authorization) number, which can only be provided by a Best Choice Products Customer Service Representative when the return request is submitted. Items received without an RA may not be accepted or may increase your return processing time. Once an item has been received by Best Choice Products, refunds or replacements will be processed within 5 business days.

All returns must be shipped back to the Best Choice Products Return Center at the customer's expense. If the reason for return is a result of an error by Best Choice Products then Best Choice Products will provide a pre-paid shipping label via email. Boxes for return shipping will not be provided by Best Choice Products, and is the customer's responsibility to either use the original shipping boxes or purchase new boxes.

Pictures may be required for some returns to ensure an item is not damaged prior to its return. Items returned are not considered undamaged until they are received by Best Choice Products and verified as such. All damages to items are the customer's responsibility until the item has been received by and acknowledge by Best Choice Products as undamaged.

### **<b>△WARNING**

Manufacturer and seller expressly disclaim any and all liability for personal injury, property damage or loss, whether direct, indirect, or incidental, resulting from the incorrect attachment, improper use, inadequate maintenance, unapproved modification, or neglect of this product.