

# INSTRUCTION MANUAL

### Sectional Pillowtop Sofa and Ottoman

SKY9506 + SKY9507 + SKY9508 + SKY9509 + SKY9510



The cushions are located within the ottoman body.

Make sure to remove all items before assembly.

bestchoiceproducts.com



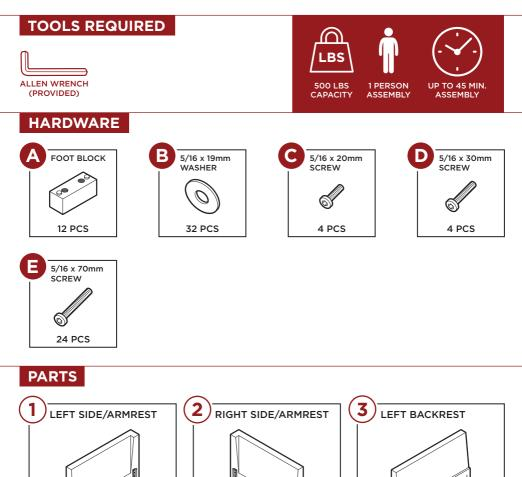
As shoppers, we're always trying to find the perfect balance between quality & value. At BCP, we believe we've achieved that. Our diverse catalog of everyday essentials is tailored especially to our customers & guaranteed to hit that sweet spot of high quality & low price.

- Always.

#### **I** NOTICE

Please retain these instructions for future reference.

- Please do not exceed the weight limitations of this item.
- Do not stand on or jump on any part of this item.
- Firmly secure all bolts, screws and knobs before use.
- Reconfirm that all bolts, screws, and knobs are secure every 90 days.
- Do not use or store this item in the proximity of open flame or flammable/combustible chemicals.
- If any parts are missing, broken, damaged, or worn, stop using this product until repairs are made and/or factory replacement parts are installed.
- Do not use this item in a way inconsistent with the manufacturer's instructions as this could void the product warranty.
- This product is intended for residential use only.

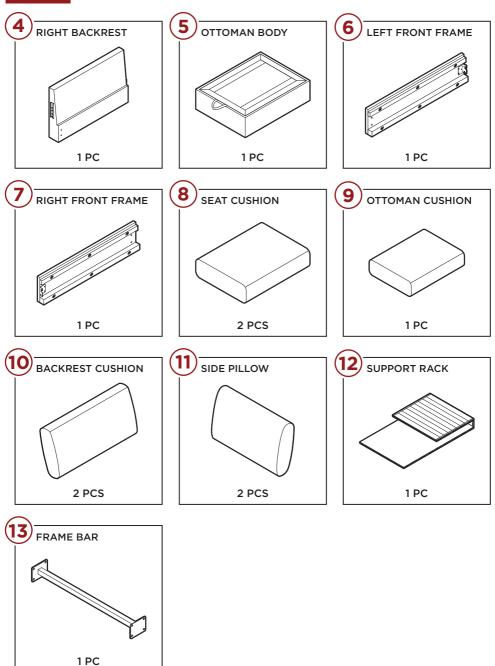


1 PC

1 PC

1 PC

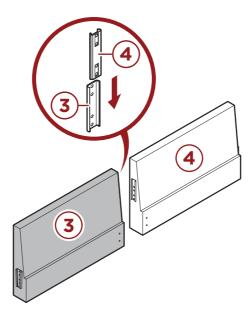
#### PARTS

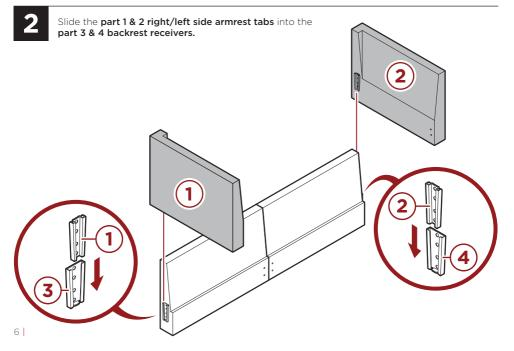




Before assembly, remove all packaging, and allow the cushions to decompress to their intended shape.

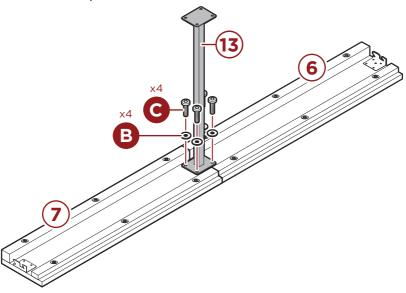
Slide the part 4 backrest tab into the part 3 backrest receiver.





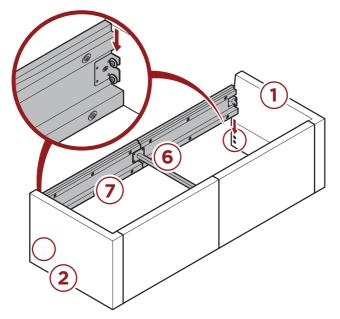


Connect the part 6 & 7 front frames by attaching the part 13 frame bar with four part C screws and four part B washers.



Attach the **part 6 left front frame** to the **part 1 left side/armrest** by hanging the end of the frame on the pre-attached bolts

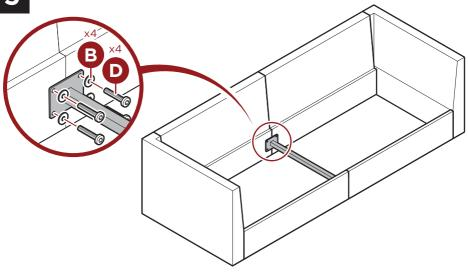
Attach the **part 7 right front frame** to the **part 2 right side/armrest** by hanging the end of the frame on the pre-attached bolts.



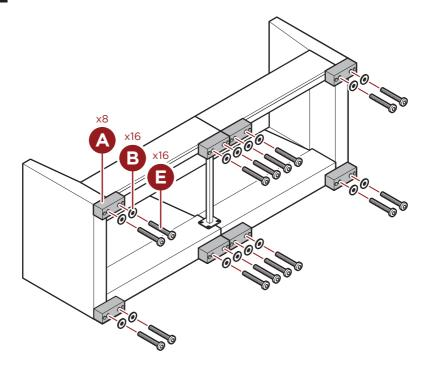


6

Attach the **part 13 frame bar** to the **part 3 & 4 backrests** with four **part D screws**, and four **part B washers**.

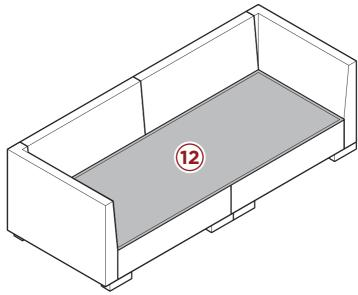


Place the sofa assembly on it's back, then attach eight **part A foot blocks** with sixteen **part E screws** and sixteen **part B washers**, two screws and washers per foot block.

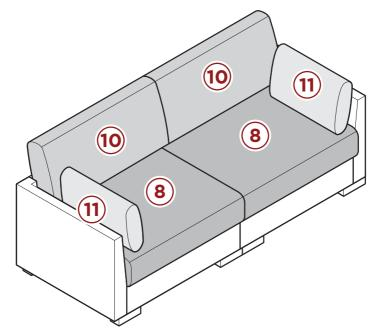




Place the sofa assembly upright, then unfold the **part 12 support rack** and place it on the opening above the **part 13 frame bar**.



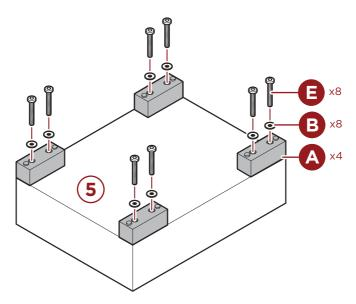
Place the **part 8 seat cushions** on the assembled sofa, then place **part 10 backrest cushions** against the backrests. Arrange the **part 11 side pillows.** 



8

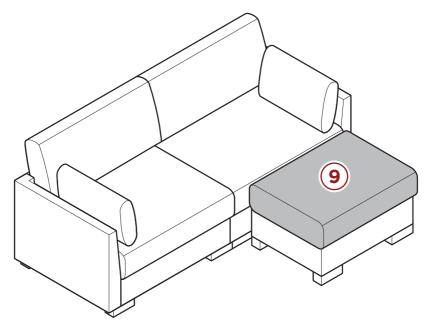
9

Locate and place the **part 5 ottoman body** top side down and attach four **part A foot blocks** with eight **part E screws** and eight **part B washers.** 



10

Place the assembled ottoman upright, then place the **part 9 ottoman cushion** on top. Arrange the assembled ottoman and sofa as desired.



Earn points while you shop. Join today!

# bestchoiceproducts **rewards** Join | Earn | Redeem

Give your friends 15% off their first order! For each successful referral you'll receive 100 points.

bestchoiceproducts.com



Question about your product? We're here to help. Visit us at:

help.bestchoiceproducts.com





Product Inquiry







#### **PRODUCT WARRANTY INFORMATION**

All items can be returned for any reason within 60 days of the receipt and will receive a full refund as long as the item is returned in its original product packaging and all accessories from its original shipment are included. All returned items will receive a full refund back to the original payment method. All returned items will not be charged a re-stocking fee.

All returned items require an RA (Return Authorization) number, which can only be provided by a Best Choice Products Customer Service Representative when the return request is submitted. Items received without an RA may not be accepted or may increase your return processing time. Once an item has been received by Best Choice Products, refunds or replacements will be processed within 5 business days.

All returns must be shipped back to the Best Choice Products Return Center at the customer's expense. If the reason for return is a result of an error by Best Choice Products then Best Choice Products will provide a pre-paid shipping label via email. Boxes for return shipping will not be provided by Best Choice Products, and is the customer's responsibility to either use the original shipping boxes or purchase new boxes.

Pictures may be required for some returns to ensure an item is not damaged prior to its return. Items returned are not considered undamaged until they are received by Best Choice Products and verified as such. All damages to items are the customer's responsibility until the item has been received by and acknowledge by Best Choice Products as undamaged.

© Best Choice Products, Inc. All rights reserved. Distributed by Best Choice Products, Inc. Newport Beach, CA 92660

## 

Manufacturer and seller expressly disclaim any and all liability for personal injury, property damage or loss, whether direct, indirect, or incidental, resulting from the incorrect attachment, improper use, inadequate maintenance, unapproved modification, or neglect of this product.