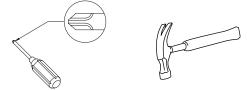
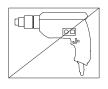


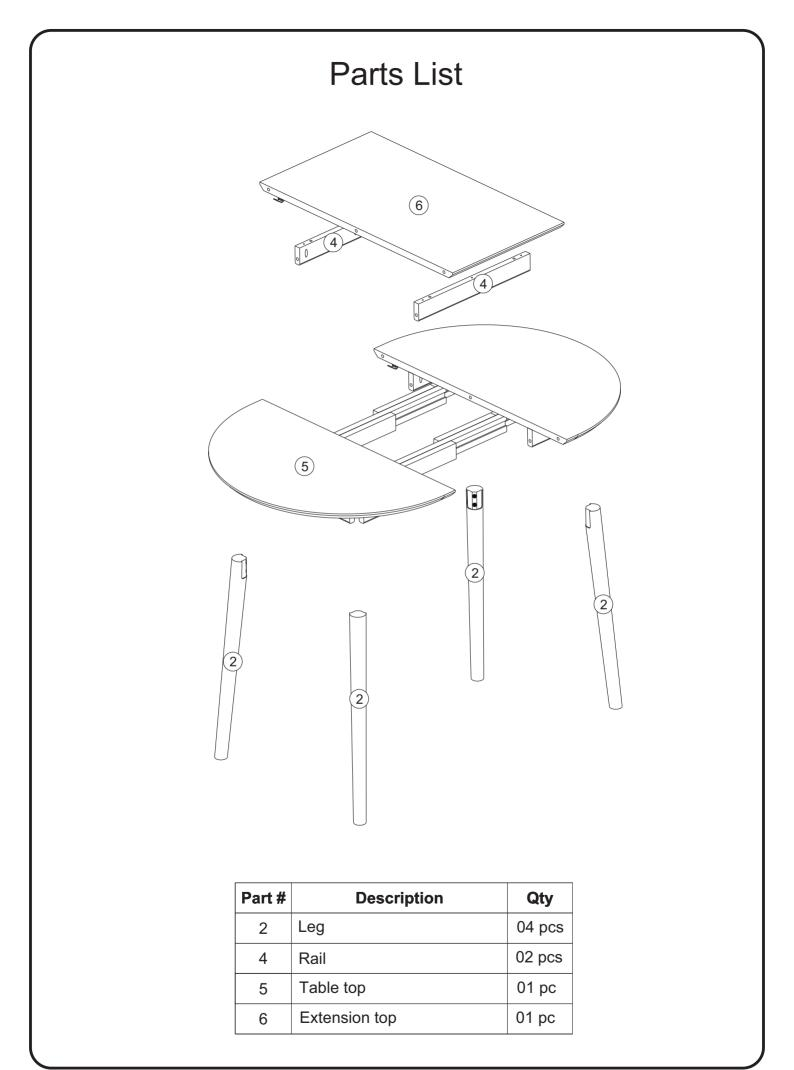
General Assembly Guidelines

- I. Ensure that all parts and hardware are available before beginning assembly.
- II. Follow each step carefully to ensure the proper assembly of this product.
- III. Two people are recommended for ease in the assembly of this product.
- IV. The three main types of hardware used to assemble this product are wood dowels, screws and bolts.
- V. A Phillips head screwdriver and hammer is required for the assembly of this product.



V I. Power tools should not be used to assemble this product.

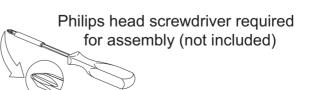




Hardware List

Α	ø10*30mm	Wooden dowel	02 pcs
В	ø8*30mm	Wooden dowel	04 pcs
С	ø3,5*30mm	Screw	06 pcs
D	ø1/4"*70mm	Screw	08pcs
Е		Hex Key	01 pcs
F	12mm	Washer	08 pcs

Hammer recommended for assembly (not included)



The hardware quantities listed above are required for proper assembly. Some extra hardware may also have been included.

